

DICOM Conformance Statement

IntelliBridge Enterprise B.15





- This page is left intentionally empty -



1. DICOM Conformance Statement Overview

Philips IntelliBridge Enterprise (IBE) is the "One Pipe" interoperability solution that enables interoperability between Philips solutions in our customers' environment with a hospital's information systems (i.e. HIS, EMR, LIS).

IBE provides a single, standards-based point of interoperability between Philips clinical systems and enterprise information systems while reducing complexity and cost in the healthcare environment. IntelliBridge Enterprise can also be used to connect with other information systems such as those associated with comparative effectiveness research. Below diagram describes basic overview of IBE server.

DICOM Manager is a system that provides services for checking DICOM connectivity, Query and retrieve capabilities.

MWL SCP and MPPS SCU & SCP support DICOM Modality Worklist Management (MWLM) as a Service Class provider (SCP) and Service Class User (SCU) and DICOM Modality Performed Procedure Step (MPPS) both as a Service Class Provider (SCP) and Service Class User (SCU).

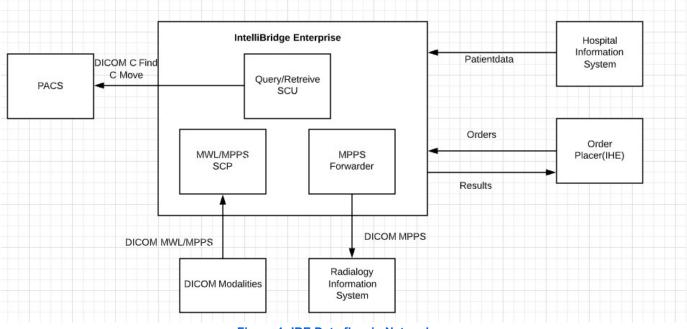


Figure 1: IBE Data flow in Network

Table 1: Network Services

SOP Class		User of	Provider
Name	UID	Service (SCU)	of Service (SCP)
0	ther		
Verification SOP Class	1.2.840.10008.1.1	Yes	Yes
Query	Retrieve		
Patient Root QR Information Model - FIND SOP Class	1.2.840.10008.5.1.4.1.2.1.1	Yes	No
Patient Root QR Information Model - MOVE SOP Class	1.2.840.10008.5.1.4.1.2.1.2	Yes	No
Study Root QR Information Model - FIND SOP Class	1.2.840.10008.5.1.4.1.2.2.1	Yes	No
Study Root QR Information Model - MOVE SOP Class	1.2.840.10008.5.1.4.1.2.2.2	Yes	No
Workflow Management			
Modality Performed Procedure Step SOP Class	1.2.840.10008.3.1.2.3.3	Yes	Yes
Modality Worklist Information Model - FIND SOP Class	1.2.840.10008.5.1.4.31	No	Yes
Instance Availability Notification SOP Class	1.2.840.10008.5.1.4.33	No	Yes



2. Table of Contents

1. DICOM CONFORMANCE STATEMENT OVERVIEW		
	OF CONTENTS	
	DUCTION	
	/ISION HISTORY	
	DIENCE	
	MARKS	
	FINITIONS, TERMS AND ABBREVIATIONS	
	ERENCES	
	ORKING	
	LEMENTATION MODEL	
	lication Data Flow	
	ctional Definition of AE's	
4.1.2.1.	Functional Definition of Query Retrieve as SCU AE	
4.1.2.2.	Functional Definition of MWL AE and MPPS AE	
4.1.2.3.	Functional Definition of IAN AE	
	uencing of Real World Activities	
	SPECIFICATIONS	
	ery Retrieve as SCU AE	
4.2.1.1.	SOP Classes	
4.2.1.2.	Association Policies	10
4.2.1.2.1.	General	
4.2.1.2.2.	Number of Associations	
4.2.1.2.3.	Implementation Identifying Information	
4.2.1.2.4.	Communication Failure Handling	
4.2.1.3.	Association Initiation Policy	
4.2.1.3.1.	(Real-World) Activity – Verification as SCU	
4.2.1.3.2.	(Real-World) Activity – FIND as SCU	
4.2.1.3.3.	(Real-World) Activity – MOVE as SCU	
4.2.1.4.	Association Acceptance Policy	21
	L AE	
4.2.2.1.	SOP Classes	
4.2.2.2.	Association Policies	
4.2.2.2.1.	General	
4.2.2.2.2.	Number of Associations	
4.2.2.2.3.	Implementation Identifying Information	
4.2.2.2.4.	Communication Failure Handling	
4.2.2.3.	Association Acceptance Policy	
4.2.2.3.1.	(Real-World) Activity – Verification as SCP	
4.2.2.3.2.	(Real-World) Activity – Modality Worklist as SCP	
	PS AE	
4.2.3.1.	SOP Classes	
4.2.3.2.	Association Policies	
4.2.3.2.1.	General	
4.2.3.2.2.	Number of Associations	
4.2.3.2.3.	Asynchronous Nature	
4.2.3.2.4.	Implementation Identifying Information	
4.2.3.2.5.	Communication Failure Handling	
4.2.3.3.	Association Initiation Policy	
4.2.3.3.1.	(Real-World) Activity – Modality Performed Procedure Step as SCU	
4.2.3.4.	Association Acceptance policy	
4.2.3.4.1.	(Real-World) Activity – Verification as SCP	
4.2.3.4.2.	(Real-World) Activity – Modality Performed Procedure Step as SCP	
4.2.4. IAN	AE	34



4.2.4.1.	SOP Classes	34
4.2.4.2.	Association Policies	
4.2.4.2.1	. General	34
4.2.4.2.2	2. Number of Associations	35
4.2.4.2.3	B. Implementation Identifying Information	35
4.2.4.2.4		
4.2.4.3.	Association Acceptance Policy	
4.2.4.3.1		
4.3.	NETWORK INTERFACES	37
4.3.1.	Physical Network Interfaces	37
4.3.2.	Additional Protocols	37
4.4.	CONFIGURATION	37
4.4.1.	AE Title/Presentation Address Mapping	37
4.4.1.1.	Local AE Titles	37
4.4.1.2.	Remote AE Title/Presentation Address Mapping	38
4.4.2.	Parameters	38
5. M	EDIA INTERCHANGE	40
6. SI	JPPORT OF CHARACTER SETS	41
7. SE	ECURITY	42
7.1.	SECURITY PROFILES	
7.1.1.	Security use Profiles	
7.1.2.	DICOM TLS Transport Connection Profiles	
7.1.3.	Digital Signature Profiles	
7.1.4.	Media Storage Security Profiles	
7.1.5.	Attribute Confidentiality Profiles	
7.1.6.	Network Address Management Profiles	
7.1.7.	Time Synchronization Profiles	
7.1.8.	Application Configuration Management Profiles	
7.1.9.	Audit Trail Profiles	
7.2.	ASSOCIATION LEVEL SECURITY	
7.3.	APPLICATION LEVEL SECURITY	
	NNEXES FOR "PDF_REPORT" CREATION	
8.1.	IOD CONTENTS	
8.1.1.	Created SOP Instance	
8.1.1.1.	List of created SOP Classes	
8.1.1.2.	Encapsulated PDF Storage SOP Class	
8.1.2.	Usage of Attributes from Received IOD	
8.1.3.	11 6	
8.1.4.	Coerced/Modified fields	
8.2.	DATA DICTIONARY OF PRIVATE ATTRIBUTES	
8.3.	CODED TERMINOLOGY AND TEMPLATES	
8.3.1.	Context Groups	
8.3.2.	Template Specifications	
8.3.3.	Private code definitions	
8.4.		
8.5.	STANDARD EXTENDED/SPECIALIZED/PRIVATE SOPS	
8.6.	PRIVATE TRANSFER SYNTAXES	47



3. Introduction

The introduction specifies product and relevant disclaimers as well as any general information that the vendor feels is appropriate.

Table 2: Revision History

3.1. Revision History

The revision history provides dates and differences of the different releases.

		· ,
Document Version	Date of Issue	Description of change
01	22-Oct-2021	First release for IBE B.15

3.2. Audience

This Conformance Statement is intended for:

- (Potential) customers
- System integrators of medical equipment
- Marketing staff interested in system functionality
- Software designers implementing DICOM interfaces
- It is assumed that the reader is familiar with the DICOM standard.

3.3. Remarks

The DICOM Conformance Statement is contained in chapter 4 through 8 and follows the contents and structuring requirements of DICOM PS 3.2.

This DICOM Conformance Statement by itself does not guarantee successful interoperability of Philips equipment with non-Philips equipment. The user (or user's agent) should be aware of the following issues:

Interoperability

Interoperability refers to the ability of application functions, distributed over two or more systems, to work successfully together. The integration of medical devices into an IT environment may require application functions that are not specified within the scope of DICOM. Consequently, using only the information provided by this Conformance Statement does not guarantee interoperability of Philips equipment with non-Philips equipment.

It is the user's responsibility to analyze thoroughly the application requirements and to specify a solution that integrates Philips equipment with non-Philips equipment.

Validation

Philips equipment has been carefully tested to ensure that the actual implementation of the DICOM interface corresponds with this Conformance Statement.

Where Philips equipment is linked to non-Philips equipment, the first step is to compare the relevant Conformance Statements. If the Conformance Statements indicate that successful information exchange should be possible, additional validation tests will be necessary to ensure the functionality, performance, accuracy and stability of image and image related data. It is the responsibility of the user (or user's agent) to specify the appropriate test suite and to carry out the additional validation tests.

• New versions of the DICOM Standard

The DICOM Standard will evolve in future to meet the user's growing requirements and to incorporate new features and technologies. Philips is actively involved in this evolution and plans to adapt its equipment to future versions of the DICOM Standard. In order to do so, Philips reserves the right to make changes to its products or to discontinue its delivery. The user should ensure that any non-Philips provider linking to Philips equipment also adapts to future versions of the DICOM Standard. If not, the incorporation of DICOM enhancements into Philips equipment may lead to loss of connectivity (in case of networking) and incompatibility (in case of media).

3.4. Definitions, Terms and Abbreviations

Table 3: Definitions, Terms and Abbreviations

Abbreviation/Term	Explanation
AE	Application Entity
@ 2021 Kaninkliika Dhilina N.V.	



Abbreviation/Term	Explanation
ANSI	American National Standard Institute
AP	Application Profile
BOT	Basic Offset Table
CD	Compact Disc
CD-R	CD-Recordable
CD-M	CD-Medical
CR	Computed Radiography
СТ	Computed Tomography
DCR	Dynamic Cardio Review
DICOM	Digital Imaging and Communications in Medicine
DIMSE	DICOM Message Service Element
DIMSE-C	DIMSE-Composite
DIMSE-N	DIMSE-Normalized
DX	Digital X-Ray
EBE	DICOM Explicit VR Big Endian
ELE	DICOM Explicit VR Little Endian
FSC FSR	File-set Creator File-set Reader
FSK FSU	
GUI	File-set Updater
HIS	Graphic User Interface Hospital Information System
HL7	Health Level Seven
ILE	DICOM Implicit VR Little Endian
IOD	Information Object Definition
ISIS	Information System - Imaging System
MOD	Magneto-Optical Disk
MPPS	Modality Performed Procedure Step
MR	Magnetic Resonance
NEMA	National Electrical Manufacturers Association
NM	Nuclear Medicine
PDU	Protocol Data Unit
RF	X-Ray Radiofluoroscopic
RIS	Radiology Information System
RT	Radiotherapy
RWA	Real-World Activity
SC	Secondary Capture
SCM	Study Component Management
SCP	Service Class Provider
SCU	Service Class User
SOP	Service Object Pair
TCP/IP	Transmission Control Protocol/Internet Protocol
UID	Unique Identifier
US	Ultrasound
USMF	Ultrasound Multi-frame
WLM	Worklist Management
XA	X-Ray Angiographic



3.5. References

[DICOM] Digital Imaging and Communications in Medicine, Parts 1 - 22 (NEMA PS 3.1- PS 3.22),

National Electrical Manufacturers Association

1300 North 17th Street Suite 900

Arlington, Virginia 22209

Internet: https://www.dicomstandard.org/current

Note that at any point in time the official standard consists of the most recent yearly edition of the base standard (currently 2020) plus all the supplements and correction items that have been approved as Final Text.



4. Networking

This section contains the networking related services (vs. the media related ones).

4.1. Implementation model

The implementation model consists of three sections:

- The application data flow diagram, specifying the relationship between the Application Entities and the "external world" or Real-World Activities,
- A functional description of each Application Entity, and
- The sequencing constraints among them.

4.1.1. Application Data Flow

As part of the implementation model, an application data flow diagram is included. This diagram represents all of the Application Entities present in an implementation, and graphically depicts the relationship of the AE's use of DICOM to Real-World Activities as well as any applicable user interaction.

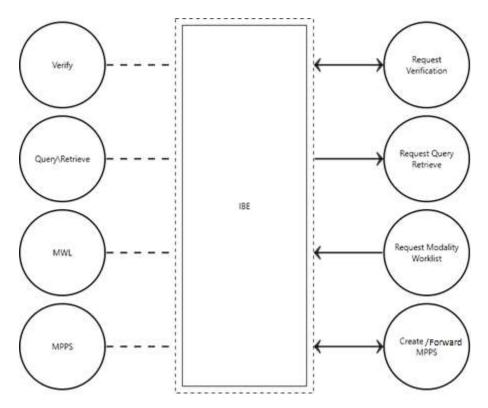


Figure 2: Application Data Flow Diagram

4.1.2. Functional Definition of AE's

This section contains a functional definition for each individual local Application Entity.

4.1.2.1. Functional Definition of Query Retrieve as SCU AE

IntelliBridge Enterprise (SCU) initiates an association on event, initiated by the user, with a remote DICOM AE (SCP) to send a Query/Retrieve request (DICOM Storage Service Class).

4.1.2.2. Functional Definition of MWL AE and MPPS AE

MWL SCP and MPPS SCU & SCP implements a DICOM Service Class Provider (SCP) for the Verification, Basic Worklist Management and for the Modality Performed Procedure Step SOP Class. These SCP's entire are contained within a single

© 2021 Koninklijke Philips N.V. SNIP-IOCC-T-020001.09 (Version 2.1)



Application Entity. The same Application Entity can also act as DICOM Service Class Users (SCU) for the Modality Performed Procedure Step SOP Class (MPPS Forwarding).

4.1.2.3. Functional Definition of IAN AE

IntelliBridge Enterprise (SCP) responds to an association on event, DICOM Study export, initiated by a remote DICOM AE (SCU) to send a create response and the applicable instance data (DICOM Instance Availability Notification SOP Class).

4.1.3. Sequencing of Real World Activities

All Real-World Activities as specified in the Functional Definition of Application Entities may occur independently from each other. MWL SCP and MPPS SCU & SCP does not require any specific sequence of activities.

Modalities are setup in such a way that the requests for MWLM updates are issued at regular intervals. Moreover, the user may press a button on the modality console to refresh the modality worklist instantaneously.

Regarding the MPPS service, the modality has to comply with the normal sequence as defined in the DICOM standard. An MPPS-Created message should be followed by an MPPS-In Progress and/or a MPPS-Completed/Discontinued message type.

4.2. AE Specifications

This section in the DICOM Conformance Statement is a set of Application Entity specifications. There are as many of these subsections as there are different AE's in the implementation.

4.2.1. Query Retrieve as SCU AE

Details of this specific Application Entity is specified in this section.

4.2.1.1.SOP Classes

The Query/Retrieve SCU AE is used for sending Query/Retrieve requests to remote system. The Query/Retrieve SCU AE makes use of the following DICOM functions:

- Query / Retrieve SCU, which uses C-ECHO as service element.

- Query as SCU, which uses C-FIND as service element.

- Retrieve as SCU, which uses C-MOVE as service element.

IntelliBridge Enterprise does not have storage AE. It only triggers the retrieve operation using C-MOVE. The actual retrieval of DICOM Instances (images, objects) is always handled by another DICOM node.

This Application Entity provides Standard Conformance to the following SOP Classes.

Table 2: SOP Classes for Query Retrieve as SCU AE

SOP Class Name	SOP Class UID	SCU	SCP
Verification SOP Class	1.2.840.10008.1.1	Yes	No
Study Root QR Information Model - FIND SOP Class	1.2.840.10008.5.1.4.1.2.2.1	Yes	No
Study Root QR Information Model - MOVE SOP Class	1.2.840.10008.5.1.4.1.2.2.2	Yes	No

Note: Any SOP specific behavior is documented later in the conformance statement in the applicable SOP specific conformance section.

4.2.1.2.Association Policies

Each AE specification contains a description of the general association establishment and acceptance policies of the AE.

4.2.1.2.1. General

The DICOM standard application context is specified below.



Table 3: DICOM Application Context

Description	Value
Application Context Name	1.2.840.10008.3.1.1.1

4.2.1.2.2. Number of Associations

The number of simultaneous associations that an Application Entity may support as an Initiator or Acceptor is specified here.

Table 4: Number of associations as an Association Initiator for this AE

Description	Value
Maximum number of simultaneous associations	4

4.2.1.2.3. Implementation Identifying Information

The value supplied for Implementation Class UID and version name are documented here.

Table 5: DICOM Implementation Class and Version for Query Retrieve as SCU AE

Implementation Class UID	1.2.40.0.13.1.3
Implementation Version Name	dcm4che-5.23.0

4.2.1.2.4. Communication Failure Handling

The behavior of the AE during communication failure is summarized in the next table.

Table 6: Communication Failure Behavior

Exception	Behavior
ARTIM Timeout	The association is released and the reason is logged.

4.2.1.3. Association Initiation Policy

The Application Entity will respond on a received reject Association attempt as shown in next table.

Table 7: Association Rejection response

Result	Source	Reason/Diagnosis	Behavior
1 - rejected- permanent	1 - DICOM UL service-user	1 - no-reason-given	The user is informed. Details are logged in central log file.
		2 - application-context-name-not supported	The user is informed. Details are logged in central log file.
		3 - calling-AE-title-not-recognized	The user is informed. Details are logged in central log file.
		7 - called-AE-title-not-recognized	The user is informed. Details are logged in central log file.
	2 - DICOM UL service-provider (ACSE related function)	1 - no-reason-given	The user is informed. Details are logged in central log file.
		2 - protocol-version-not-supported	The user is informed. Details are logged in central log file.
	3 - DICOM UL service-provider (Presentation related function)	1 - temporary-congestion	The user is informed. Details are logged in central log file.



DICOM Conformance Statement IntelliBridge Enterprise B.15 Doc Id : HSDP-823336 Doc status : Approved

Result	Source	Reason/Diagnosis	Behavior
		2 - local-limit-exceeded	The user is informed. Details are logged in central log file.
2 - rejected- transient	1 - DICOM UL service-user	1 - no-reason-given	The user is informed. Details are logged in central log file.
		2 - application-context-name-not- supported	The user is informed. Details are logged in central log file.
		3 - calling-AE-title-not-recognized	The user is informed. Details are logged in central log file.
		7 - called-AE-title-not-recognized	The user is informed. Details are logged in central log file.
	2 - DICOM UL service-provider (ACSE related function)	1 - no-reason-given	The user is informed. Details are logged in central log file.
		2 - protocol-version-not-supported	The user is informed. Details are logged in central log file.
	3 - DICOM UL service-provider (Presentation related function)	1 - temporary-congestion	The user is informed. Details are logged in central log file.
		2 - local-limit-exceeded	The user is informed. Details are logged in central log file.

The behavior of the AE on receiving an association abort is summarized in the next table.

Table 8: Association Abort Handling

Source	Reason/Diagnosis	Behavior
0 - DICOM UL service-user (initiated abort)	0 - reason-not-specified	When received, terminates the connection and logs the event.
2 - DICOM UL service-provider (initiated abort)	0 - reason-not-specified	When received, terminates the connection and logs the event.
	1 - unrecognized-PDU	When received, terminates the connection and logs the event.
	2 - unexpected-PDU	When received, terminates the connection and logs the event.
	4 - unrecognized-PDU-parameter	When received, terminates the connection and logs the event.
	5 - unexpected-PDU-parameter	When received, terminates the connection and logs the event.
	6 - invalid-PDU-parameter-value	When received, terminates the connection and logs the event.

4.2.1.3.1. (Real-World) Activity – Verification as SCU 4.2.1.3.1.1. Description and Sequencing of Activities

As defined the Network AE acts as a Verification SCP for any Remote SCU as Verification SCU.



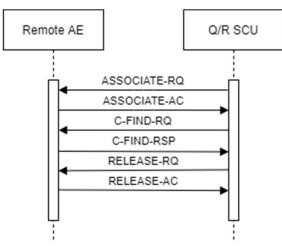


Figure 3: Sequencing of Verification

4.2.1.3.1.2. Proposed Presentation Contexts

The presentation contexts are defined in the next table.

Table 9: Proposed Presentation Contexts for (Real-World) Activity – Verification as SCU

Presentation Context Table							
Abstrac		Extended					
Name	UID	Name List	UID List	Role	Negotiation		
Verification SOP Class	1.2.840.10008.1.1	Explicit VR Big Endian	1.2.840.10008.1.2.2	SCU	None		
		Explicit VR Little Endian	1.2.840.10008.1.2.1				
		Implicit VR Little Endian	1.2.840.10008.1.2				

Note: No extended negotiations supported by IntelliBridge Enterprise Network AE.

4.2.1.3.1.3. SOP Specific Conformance for Verification SOP Class

This section and sub-section include the manufacturer SOP and Dataset specific information as well the status codes and their corresponding behavior.

4.2.1.3.1.3.1. Dataset Specific Conformance for Verification C-ECHO SCU

Details regarding the Dataset Specific response behavior will be reported in this section.

This part of the section includes the dataset specific behavior, i.e. error codes, error and exception handling, time-outs, etc.

IntelliBridge Enterprise does not process C-ECHO-RSP

4.2.1.3.2. (Real-World) Activity – FIND as SCU

4.2.1.3.2.1. Description and Sequencing of Activities

The Query/Retrieve as SCU AE initiates associations to other systems that support the Study Root Query/Retrieve C-FIND service.

Normal flow of events for C-FIND:

1. The user selects criteria's where to query on and after that, IntelliBridge Enterprise sets up a connection with the selected external DICOM node.

© 2021 Koninklijke Philips N.V. SNIP-IOCC-T-020001.09 (Version 2.1)



2. Based on query results, the user selected one or more entries to be retrieved. The retrieve request will be send to the remote DICOM node.

3. In response, the external DICOM node returns (0 or more) query results in the form of a list of studies that meet the search criteria entered earlier by the clinical user. The user selects the studies to retrieve from the external DICOM node.

4. When the requested instances are stored, the remote host closes the connection with IntelliBridge Enterprise.

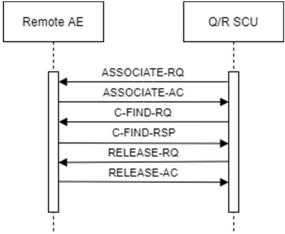


Figure 4: (Real World) Activity - FIND As SCU

Normal flow of events for C-MOVE:

1. Based on query results, the user selected on or more entries to be retrieved.

2. IntelliBridge Enterprise sets up a request connection with the external DICOM node that provided the query results, and negotiates communication parameters.

3. IntelliBridge Enterprise sends a retrieve request to the external DICOM node. The external DICOM node sets up a store connection with the Store SCP. Connection set up take place and is only accepted by the Store SCP, if the Query/Retrieve SCU has an open retrieve connection with the external DICOM node. Meanwhile it is possible to send C-MOVE-RSP PENDING to the IntelliBridge Enterprise server.

4. The external DICOM node sends over the requested DICOM instance data.

5. The connection will be closed by IntelliBridge Enterprise.



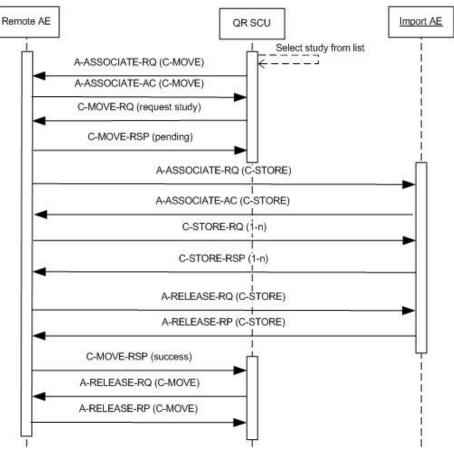


Figure 5: Flow diagram Retrieve DICOM image data from external DICOM node.

4.2.1.3.2.2. Proposed Presentation Contexts

The presentation contexts are defined in the next table.

Table 10: Proposed Presentation Contexts for (Real-World) Activity – FIND As SCU

Presentation Context Table							
Abstrac	Dula	Extended					
Name	UID	Name List	UID List	Role	Negotiation		
Patient Root QR Information	1.2.840.10008.5.1.4.1.2.1.1	Explicit VR Big Endian	1.2.840.10008.1.2.2	SCU	None		
Model - FIND SOP Class		Explicit VR Little Endian	1.2.840.10008.1.2.1				
		Implicit VR Little Endian	1.2.840.10008.1.2				
Study Root QR Information	QR Information 1.2.840.10008.5.1.4.1.2.2.1	Explicit VR Big Endian	1.2.840.10008.1.2.2	SCU	None		
Model - FIND SOP Class		Explicit VR Little Endian	1.2.840.10008.1.2.1				
		Implicit VR Little Endian	1.2.840.10008.1.2				

4.2.1.3.2.3. SOP Specific Conformance for Patient Root QR Information Model - FIND SOP Class

This section and sub-section include the manufacturer SOP and Dataset specific information as well the status codes and their corresponding behavior.



Patient, Study, Series and Image level queries are supported.

The Query/Retrieve as SCU AE supports queries based on the combination of the following attributes and attribute matching types (as defined in [DICOM] PS 3.4).

4.2.1.3.2.3.1. Dataset Specific Conformance for Patient Root QR Information Model - FIND SOP Class C-FIND-SCU

Details regarding the Dataset Specific response behavior will be reported in this section.

Table 11: Supported Query Keys for Patient Root Information Model

Patient Root Information Model							
Attribute Name	Тад	VR	Type Of Matching	Comment			
Query/Retrieve Level	0008,0052	CS		-			
Specific Character Set	0008,0005	CS		-			
			Q/R Patient level				
Patient's Name	0010,0010	PN	Single Value, Universal, WildCard,	-			
Patient ID	0010,0020	LO	Single Value, Universal, WildCard	-			
Issuer of patient ID	0010,0021	LO	Single Value, Universal, WildCard	-			
Patient's Birth date	0010,0030	DA	Single Value, Universal, WildCard	-			
Patient Sex	0010,0040	CS	Single Value, Universal, WildCard	-			
			Q/R Study level				
StudyInstanceUID	0020,000D	UI	Single Value, Universal, WildCard	-			
StudyID	0020,0010	SM	Single Value, Universal, WildCard	-			
StudyDate	0008,0020	DA	Single Value, Universal, WildCard	-			
StudyTime	0008,0030	ТМ	Single Value, Universal, WildCard	-			
Accession Number	0008,0050	SH	Single Value, Universal, WildCard	-			
Refering Physician name	0008,0090	PN	Single Value, Universal, WildCard	-			
			Q/R Series level				
SeriesInstanceUID	0020,000E	UI	Single Value, Universal, WildCard	-			
Series Number	0020,0011	IS	Single Value, Universal, WildCard	-			
Modality	0008,0060	CS	Single Value, Universal, WildCard	-			
	Q/R Image level						
SOP InstanceUID	0008,0018	UI	Single Value, Universal, WildCard	-			

IntelliBridge Enterprise does not report an error if any required key is missing in the query response.

This part of the section includes the dataset specific behavior, i.e. error codes, error and exception handling, time-outs, etc.

Table 12: DICOM command response status handling behavior

Service Status	Error Code	Further Meaning	Behavior
Success	0000	Matching is complete	Continue, Log.
Refused	A700	Refused – Out of resources	Log; Release association.
Failed	A900	Error – Identifier does not match SOP class	Log; Release association.
	C001	Error – Unable to process	Log; Release association.
Cancel	FE00	Matching terminated due to cancel request	Log; Release association.
Pending	FF00	Matches are continuing – current match is supplied and any optional keys were supported in the same manner as required keys	Continue



Service Status	Error Code	Further Meaning	Behavior
	FF01	Matches are continuing – warning that one or more optional keys were not supported for existence and/or matching for this identifier	Continue

Table 13: DICOM Command Communication Failure Behavior

Exception	Behavior
Timeout	The association is released and the reason is logged.
Association aborted	The association is released and the reason is logged.

4.2.1.3.2.4. SOP Specific Conformance for Study Root QR Information Model - FIND SOP Class

This section and sub-section include the manufacturer SOP and Dataset specific information as well the status codes and their corresponding behavior.

Study, Series and Image level queries are supported.

The Query/Retrieve as SCU AE supports queries based on the combination of the following attributes and attribute matching types (as defined in [DICOM] PS 3.4).

4.2.1.3.2.4.1. Dataset Specific Conformance for Study Root QR Information Model - FIND SOP Class C-FIND-SCU

Details regarding the Dataset Specific response behavior will be reported in this section.

Table 14: Supported Query Keys for Study Root Information Model

	Study Root Information Model					
Attribute Name	Tag	VR	Type Of Matching	Comment		
Query/Retrieve Level	0008,0052	CS				
Specific Character Set	0008,0005	CS		-		
			Q/R Study level			
Patient's Name	0010,0010	PN	Single Value, Universal, WildCard,			
Patient ID	0010,0020	LO	Single Value, Universal, WildCard	-		
Issuer of patient ID	0010,0021	LO	Single Value, Universal, WildCard	-		
Patient's Birth date	0010,0030	DA	Single Value, Universal, WildCard			
Patient Sex	0010,0040	CS	Single Value, Universal, WildCard	-		
StudyInstanceUID	0020,000D	UI	Single Value, Universal, WildCard			
StudyID	0020,0010	SM	Single Value, Universal, WildCard			
StudyDate	0008,0020	DA	Single Value, Universal, WildCard	-		
StudyTime	0008,0030	ТМ	Single Value, Universal, WildCard	-		
Accession Number	0008,0050	SH	Single Value, Universal, WildCard	-		
Refering Physician name	0008,0090	PN	Single Value, Universal, WildCard	-		
			Q/R Series level			
SeriesInstanceUID	0020,000E	UI	Single Value, Universal, WildCard	-		
Series Number	0020,0011	IS	Single Value, Universal, WildCard	-		
Modality	0008,0060	CS	Single Value, Universal, WildCard	-		
			Q/R Image level			
SOP InstanceUID	0008,0018	UI	Single Value, Universal, WildCard	-		



This part of the section includes the dataset specific behavior, i.e. error codes, error and exception handling, time-outs, etc.

Table 15: DICOM command response status handling behavior

Service Status	Error Code	Further Meaning	Behavior
Success	0000	Matching is complete	Continue, Log.
Refused	A700	Refused – Out of resources	Log; Release association.
Failed	A900	Error – Identifier does not match SOP class	Log; Release association.
	C001	Error – Unable to process	Log; Release association.
Cancel	FE00	Matching terminated due to cancel request	Log; Release association.
Pending	FF00	Matches are continuing – current match is supplied and any optional keys were supported in the same manner as required keys	Continue
	FF01	Matches are continuing – warning that one or more optional keys were not supported for existence and/or matching for this identifier	Continue

Table 16: DICOM Command Communication Failure Behavior

Exception	Behavior
Timeout	The association is released and the reason is logged.
Association aborted	The association is released and the reason is logged.

4.2.1.3.3. (Real-World) Activity – MOVE as SCU

4.2.1.3.3.1. Description and Sequencing of Activities

The Query/Retrieve as SCU AE initiates associations to other systems that support the Study Root Query/Retrieve C-MOVE service. For C-MOVE request, the destination is always another DICOM node.

4.2.1.3.3.2. Proposed Presentation Contexts

The presentation contexts are defined in the next table.

Table 19: Proposed Presentation Contexts for (Real-World) Activity – MOVE As SCU

Presentation Context Table							
Abstrac	D . I.	Extended					
Name	UID	Name List	UID List	Role	Negotiation		
Patient Root QR Information	1.2.840.10008.5.1.4.1.2.1.2	Explicit VR Big Endian	1.2.840.10008.1.2.2	SCU	None		
Model - MOVE SOP Class		Explicit VR Little Endian	1.2.840.10008.1.2.1				
		Implicit VR Little Endian	1.2.840.10008.1.2				
Study Root QR Information	1.2.840.10008.5.1.4.1.2.2.2	Explicit VR Big Endian	1.2.840.10008.1.2.2	SCU	None		
Model - MOVE SOP Class		Explicit VR Little Endian	1.2.840.10008.1.2.1				
		Implicit VR Little Endian	1.2.840.10008.1.2				

4.2.1.3.3.3. SOP Specific Conformance for Patient Root QR Information Model - MOVE SOP Class

This section and sub-section include the manufacturer SOP and Dataset specific information as well the status codes and their corresponding behavior.



Patient, Study, Series and Image level queries are supported. The Query/Retrieve as SCU AE supports queries based on the combination of the following (Patient level) attributes and attribute matching types (as defined in [DICOM] PS 3.4).

4.2.1.3.3.3.1. Dataset Specific Conformance for Patient Root QR Information Model - MOVE SOP Class C-MOVE-SCU

Details regarding the Dataset Specific response behavior will be reported in this section.

Table 17: Identifiers for MOVE Study Root Information Model as SCU

Study Root Information Model				
Attribute Name	Тад	VR	Comment	
Query/Retrieve Level	0008,0052	CS	PATIENT, STUDY, SERIES or IMAGE	
			Q/R Patient level	
Patient ID	0010,0020	LO	•	
			Q/R Study level	
Study Instance UID	0020,000D	UI	•	
			Q/R Series level	
Series Instance UID	0020,000E	UI	-	
			Q/R Image level	
SOP Instance UID	0008,0018	UI	•	

This part of the section includes the dataset specific behavior, i.e. error codes, error and exception handling, time-outs, etc. **Table 18: DICOM command response status handling behavior**

Service Status	Error Code	Further Meaning	Behavior
Success	0000	Sub-operations complete – no failures	Continue.
Refused	A700	Refused – Out of resources	Log; Release association.
Failed	A900	Error – Identifier does not match SOP class	Log; Release association.
	C001	Error – Unable to process	Log; Release association.
Warning	B000	Sub-operations complete – one or more failures	The SCP has retrieved all requested images. Release association.
Cancel	FE00	Sub-operations terminated due to cancel request	Log; Release association.
Pending	FF00	Sub-operations are continuing	Continue.
	FF01	Sub-operations are continuing	Continue.

Exceptions:

1. At any point in time, an error occurs in the network or on the external DICOM node; IntelliBridge Enterprise will close the connection and report an error

2. If an error occurs during data transfer, IntelliBridge Enterprise will close the connection and report an error

3. If an error occurs on de external DICOM node while setting up the connection, IntelliBridge Enterprise will abort all actions related to that connection and report an error.

Table 19: DICOM Command Communication Failure Behavior

Exception	Behavior
Timeout	The association is released and the reason is logged.
Association aborted	The association is released and the reason is logged.



4.2.1.3.3.4. SOP Specific Conformance for Study Root QR Information Model - MOVE SOP Class

This section and sub-section include the manufacturer SOP and Dataset specific information as well the status codes and their corresponding behavior.

Study, Series and Image level queries are supported. The Query/Retrieve as SCU AE supports queries based on the combination of the following (Study level) attributes and attribute matching types (as defined in [DICOM] PS 3.4).

4.2.1.3.3.4.1. Dataset Specific Conformance for Study Root QR Information Model - MOVE SOP Class C-MOVE-SCU

Details regarding the Dataset Specific response behavior will be reported in this section.

Table 20: Identifiers for MOVE Study Root Information Model as SCU

Study Root Information Model				
Attribute Name	Tag	VR	Comment	
Query/Retrieve Level	0008,0052	CS	STUDY, SERIES or IMAGE	
			Q/R Study level	
Study Instance UID	0020,000D	UI	•	
Q/R Series level				
Series Instance UID	0020,000E	UI	•	
			Q/R Image level	
SOP Instance UID	0008,0018	UI	-	

This part of the section includes the dataset specific behavior, i.e. error codes, error and exception handling, time-outs, etc. Table 21: DICOM command response status handling behavior

Service Status	Error Code	Further Meaning	Behavior
Success	0000	Sub-operations complete – no failures	Continue.
Refused	A700	Refused – Out of resources	Log; Release association.
Failed	A900	Error – Identifier does not match SOP class	Log; Release association.
	C001	Error – Unable to process	Log; Release association.
Warning	B000	Sub-operations complete – one or more failures	The SCP has retrieved all requested images. Release association.
Cancel	FE00	Sub-operations terminated due to cancel request	Log; Release association.
Pending	FF00	Sub-operations are continuing	Continue.
	FF01	Sub-operations are continuing	Continue.

Exceptions:

1. At any point in time, an error occurs in the network or on the external DICOM node; IntelliBridge Enterprise will close the connection and report an error

2. If an error occurs during data transfer, IntelliBridge Enterprise will close the connection and report an error

3. If an error occurs on de external DICOM node while setting up the connection, IntelliBridge Enterprise will abort all actions related to that connection and report an error.

Table 22: DICOM Command Communication Failure Behavior

Exception	Behavior
Timeout	The association is released and the reason is logged.



Exception

Behavior

Association aborted

The association is released and the reason is logged.

4.2.1.4. Association Acceptance Policy

Not applicable, the Query/Retrieve SCU AE doesn't accept any associations from other DICOM nodes.

4.2.2. MWL AE

Details of this specific Application Entity is specified in this section.

4.2.2.1.SOP Classes

This Application Entity provides Standard Conformance to the following SOP Classes.

Table 26: SOP Classes for MWL AE

SOP Class Name	SOP Class UID	SCU	SCP
Verification SOP Class	1.2.840.10008.1.1	No	Yes
Modality Worklist Information Model - FIND SOP Class	1.2.840.10008.5.1.4.31	No	Yes

Note: Any SOP specific behavior is documented later in the conformance statement in the applicable SOP specific conformance section.

4.2.2.2.Association Policies

Each AE specification contains a description of the general association establishment and acceptance policies of the AE.

4.2.2.2.1. General

The DICOM standard application context is specified below.

Table 27: DICOM Application Context

Description	Value
Application Context Name	1.2.840.10008.3.1.1.1

4.2.2.2.2. Number of Associations

The number of simultaneous associations that an Application Entity may support as an Acceptor is specified here.

Table 28: Number of associations as an Association Acceptor for this AE

Description	Value
Maximum number of simultaneous associations	4

4.2.2.2.3. Implementation Identifying Information

The value supplied for Implementation Class UID and version name are documented here.



Table 29: DICOM Implementation Class and Version for MWL AE

Implementation Class UID	1.2.40.0.13.1.3
Implementation Version Name	dcm4che-5.23.0

4.2.2.2.4. Communication Failure Handling

The behavior of the AE during communication failure is summarized in the next table.

Table 30: Communication Failure Behavior

Exception	Behavior
Timeout	IntelliBridge Enterprise considers an ARTIM Timeout of 5 seconds as a communication failure
Association aborted	Error message is output to the Service Log.
Failed to connect	Error message is output to the Service Log.

4.2.2.3. Association Acceptance Policy

The behavior of this Application Entity is summarized in the next Table.

Table 31: Response Status Handler Behavior

Service Status	Error Code	Further Meaning	Triggering condition
Success	0000	e.g. Matching is complete	When there is a match
Refused	A700	Out of Resources	When association is refused due to unavailability of resources
Failure	C000	Unable to process	When the system is unable to process the request.
Pending	FF00	Current match is supplied	When the current match is sent and there are more matched elements to be sent
Cancel	FE00	Matching terminated due to Cancel Request	When the matching is stopped after getting the cancel request

The Application Entity will respond to a received Association rejection as shown in the next table.

Table 32: Association Rejection response

Result	Source	Reason/Diagnosis	Behavior
1 - rejected-permanent	1 - DICOM UL service- user	1 - no-reason-given	The user is informed. Details are logged in central log file.
		2 - application-context-name- not supported	The user is informed. Details are logged in central log file.
		3 - calling-AE-title-not- recognized	The user is informed. Details are logged in central log file.
		7 - called-AE-title-not- recognized	The user is informed. Details are logged in central log file.
	2 - DICOM UL service- provider (ACSE related function)	1 - no-reason-given	The user is informed. Details are logged in central log file.
		2 - protocol-version-not- supported	The user is informed. Details are logged in central log file.
	3 - DICOM UL service- provider (Presentation related function)	1 - temporary-congestion	The user is informed. Details are logged in central log file.
		2 - local-limit-exceeded	The user is informed. Details are logged in central log file.



DICOM Conformance Statement IntelliBridge Enterprise B.15 Doc Id : HSDP-823336 Doc status : Approved

Result	Source	Reason/Diagnosis	Behavior
2 - rejected-transient	1 - DICOM UL service- user	1 - no-reason-given	The user is informed. Details are logged in central log file.
		2 - application-context-name- not-supported	The user is informed. Details are logged in central log file.
		3 - calling-AE-title-not- recognized	The user is informed. Details are logged in central log file.
		7 - called-AE-title-not- recognized	The user is informed. Details are logged in central log file.
	2 - DICOM UL service- provider (ACSE related function)	1 - no-reason-given	The user is informed. Details are logged in central log file.
		2 - protocol-version-not- supported	The user is informed. Details are logged in central log file.
	3 - DICOM UL service- provider (Presentation related function)	1 - temporary-congestion	The user is informed. Details are logged in central log file.
		2 - local-limit-exceeded	The user is informed. Details are logged in central log file.

The behavior of the AE on receiving an Association abort is summarized in the next table.

Table 33: Association Abort Handling

Source	Reason/Diagnosis	Behavior
0 - DICOM UL service-user (initiated abort)	0 - reason-not-specified	When received, terminates the connection and logs the event.
2 - DICOM UL service-provider (initiated abort)	0 - reason-not-specified	When received, terminates the connection and logs the event.
	1 - unrecognized-PDU	When received, terminates the connection and logs the event.
	2 - unexpected-PDU	When received, terminates the connection and logs the event.
	4 - unrecognized-PDU-parameter	When received, terminates the connection and logs the event.
	5 - unexpected-PDU-parameter	When received, terminates the connection and logs the event.
	6 - invalid-PDU-parameter-value	When received, terminates the connection and logs the event.

4.2.2.3.1. (Real-World) Activity – Verification as SCP4.2.2.3.1.1. Description and Sequencing of Activities

The MWL AE receives application level communication using the C-ECHO command.



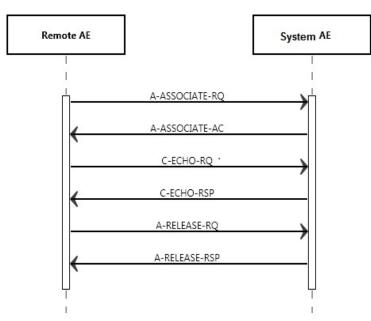


Figure 6: (Real World) Activity - Verification as SCP

4.2.2.3.1.2. Proposed Presentation Contexts

The presentation contexts are defined in the next table.

Table 34: Proposed Presentation Contexts for (Real-World) Activity – Verification as SCP

Presentation Context Table								
Abstract	Syntax	Syntax	Data					
Name	UID	Name List	UID List	Role	Extended Negotiation			
Verification SOP Class	1.2.840.10008.1.1	Explicit VR Big Endian	1.2.840.10008.1.2.2	SCP	None			
		Explicit VR Little Endian	1.2.840.10008.1.2.1					
		Implicit VR Little Endian	1.2.840.10008.1.2					

4.2.2.3.1.3. SOP Specific Conformance for Verification SOP Class

The MWL AE provides standard conformance to Verification SOP Class.

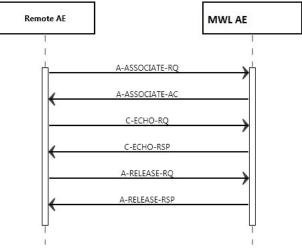




Figure 7: (Real World) Activity - Verification as SCP

Table 35: Status Response

Service Status	Error Code	Further Meaning	Triggering Condition
Success	0000	Matching is complete	When the matching elements are found and supplied
Failure	XXXX	Any failure	Triggered by different system error scenarios

Table 36: DICOM Command Communication Failure Behavior

Exception	Description
REPLAY TIMEOUT	Reason will be logged
ASSOCIATION ABORTED	Reason will be logged
ASSOCIATION TIMEOUT	Reason will be logged

4.2.2.3.2. (Real-World) Activity – Modality Worklist as SCP

4.2.2.3.2.1. Description and Sequencing of Activities

MWL SCP accepts associations from systems that wish to have an up-to-date Modality Worklist using the C-FIND Service Element.

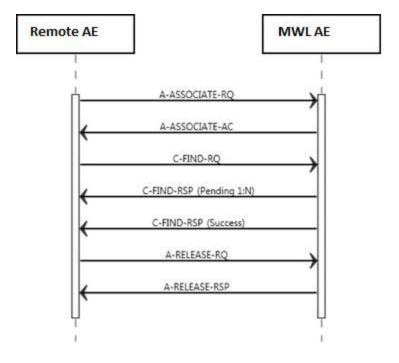


Figure 8: (Real World) Activity - Modality Worklist as SCP

4.2.2.3.2.2. Accepted Presentation Contexts

MWL SCP will accept the presentation contexts as given in the table below.



Table 37: Acceptable Presentation Contexts for (Real-World) Activity – Modality worklist as SCP

Presentation Context Table							
Abstrac	t Syntax	Transfer Syntax			Extended		
Name	UID	Name List	UID List	Role	Negotiation		
Modality Worklist Information	1.2.840.10008.5.1.4.31	Explicit VR Big Endian	1.2.840.10008.1.2.2	SCP N	None		
Model - C-FIND SOP Class		Explicit VR Little Endian	1.2.840.10008.1.2.1				
		Implicit VR Little Endian	1.2.840.10008.1.2				

4.2.2.3.2.3. SOP Specific Conformance for Modality Worklist Information Model C-FIND SOP Class

This section and sub-section includes the manufacturer SOP and Dataset specific information as well as the status codes and their corresponding behavior.

4.2.2.3.2.3.1. Dataset Specific Conformance for Modality Worklist Information Model C-FIND SCP

The supported C-Find request keys and the DICOM command communication behavior are shown in the following tables. The standard as well as the specific status codes and their corresponding behavior are also specified.

Attribute Name	Tag	VR	Remark/ Comment	Matching Key Supported	Return Key Supported		
	SOP Common Module						
Specific Character Set	0008,0005	CS	Configurable.Default is ISO_IR100	Ν	Υ		
Timezone Offset From UTC	0008,0201	SH		Y	Ν		
	Patient Iden	tification Mo	dule				
Patient's Name	0010,0010	PN	Returns Value. Type of Matching:S,*,U	Y	Y		
Patient ID	0010,0020	LO	Returns Value. Type of Matching:S,*,U	Y	Υ		
Issuer of Patient ID	0010,0021	LO	Returns value. Type of Matching :S,*,U	Y	Υ		
	Patient Dem	ographic Mo	odule				
Patient's Birth Date	0010,0030	DA		Y	Υ		
Patient's Sex	0010,0040	CS	Returns value. Type of Matching :S,U	Y	Y		
Patient's Size	0010,1020	DS	Returns value.	Ν	Y		
Patient's Weight	0010,1030	DS	Returns value.	Ν	Υ		
Confidentiality Constraint on Patient Data Description	0040,3001	LO	Returns Empty	Ν	Y		
	Patient M	edical Modu	le				
Medical Alerts	0010,2000	LO	Returns Empty	N	Υ		
Contrast Allergies	0010,2110	LO	Returns Empty	Ν	Y		
Pregnancy Status	0010,21C0	US	Returns Empty	Ν	Υ		
Special Needs	0038,0050	LO	Returns Empty	Ν	Y		
Patient State	0038,0500	LO	Returns Empty	Ν	Y		
Visit Relationship Module							
Referenced Patient Sequence	0008,1120	SQ	Sequence is returned empty	N/A	Y		
> Referenced SOP Class UID	0008,1150	UI		Ν	Ν		
> Referenced SOP Instance UID	0008,1155	UI		Ν	Ν		

Table 38: Modality Worklist Return keys supported

PHILIPS

DICOM Conformance Statement IntelliBridge Enterprise B.15 Doc Id : HSDP-823336 Doc status : Approved

Attribute Name	Тад	VR	Remark/ Comment	Matching Key Supported	Return Key Supported
	Visit Identi	fication Mod	lule		
Admission ID	0038,0010	LO	Returns Empty	Ν	Y
	Visit Sta	atus Module			
Current Patient Location	0038,0300	LO	Returns Value	Ν	Y
Visit Status ID	0038,0008	CS	Returns value.	Ν	Y
Sc	heduled Proc	cedure Step	Module		
Scheduled Procedure Step Sequence	0040,0100	SQ	The Attributes of the Scheduled Procedure Step shall only be retrieved with Sequence Matching. The Scheduled Procedure Step Sequence shall contain only a single Item.	N/A	N/A
> Modality	0008,0060	CS	Returns Value. Type of Matching :S,U.	Y	Y
> Scheduled Station AE Title	0040,0001	AE	Mapped in Rhapsody Table ModalityExamCode_Mapping	Y	Y
> Scheduled Procedure Step Start Date	0040,0002	DA	SPS Time matching only supported when SPS Date is provided as matching key	Y	Y
> Scheduled Procedure Step Start Time	0040,0003	ТМ		Y	Y
> Scheduled Performing Physician's Name	0040,0006	PN		Y	Y
 Scheduled Procedure Step Description 	0040,0007	LO		Ν	Y
> Scheduled Protocol Code Sequence	0040,0008	SQ		N/A	Υ
>> Code Value	0008,0100	SH		Y	Υ
>> Coding Scheme Designator	0008,0102	SH		Ν	Y
>> Code Meaning	0008,0104	LO		Ν	Y
> Scheduled Procedure Step ID	0040,0009	SH		Ν	Y
> Scheduled Station Name	0040,0010	SH	Copied from Scheduled Station AE Title.	Ν	Y
> Scheduled Procedure Step Location	0040,0011	SH	Returns Empty	Ν	Y
> Scheduled Procedure Step Status	0040,0020	CS	Currently, only one value supported is "SCHEDULED".	Ν	Y
	Requested P	rocedure Mo	odule		
Referenced Study Sequence	0008,1110	SQ	Returns Empty	N/A	Y
> Referenced SOP Class UID	0008,1150	UI	1.2.840.10008.3.1.2.3.1	Ν	Ν
> Referenced SOP Instance UID	0008,1155	UI		Ν	Ν
Study Instance UID	0020,000D	UI		Ν	Y
Requested Procedure Description	0032,1060	LO		Υ	Y
Requested Procedure Code Sequence	0032,1064	SQ		N/A	Y
> Code Value	0008,0100	SH		Ν	Υ
> Coding Scheme Designator	0008,0102	SH		Ν	Υ
> Code Meaning	0008,0104	LO		Ν	Y
Requested Procedure ID	0040,1001	SH	Returns Value. Type of Matching: S,U	Y	Υ
Reason for the Requested Procedure	0040,1002	LO		Ν	Y
Requested Procedure Priority	0040,1003	SH	Returns Empty	Ν	Y
Patient Transport Arrangements	0040,1004	LO	Returns Empty	Ν	Y
In	naging Servio	e Request I	Module		
Accession Number	0008,0050	SH		Y	Y
Referring Physician's Name	0008,0090	PN	Returns the value. Type of Matching : S,U.	Y	Y
Requesting Physician	0032,1032	PN	Returns Empty	Ν	Y

© 2021 Koninklijke Philips N.V. SNIP-IOCC-T-020001.09 (Version 2.1)



Notes:

Keys that are specified in the C-FIND-RQ but are not supported by the MWL AE and are type 2 or 3 are returned empty.

Table 39: Status Response

Service Status	Error Code	Further Meaning	Behavior
Success	0000	Matching is complete	A response is sent with this status code.
Refused	A700	Out of Resources	A response is sent with this status code. Reason is Logged and released association.
Failure	C000	Unable to process	A response is send with this status code. The reason is logged in the file.
Pending	FF00	Current match is supplied	Matches are continuing; Current match is supplied.
Cancel	FE00	Matching terminated due to Cancel Request	No more C-FIND pending responses will be sent and a final response with this status code is sent. Cancel request is logged.

Table 40: Communication Failure Behavior

Exception	Behavior
Timeout	The association is released and the reason is logged
Association Aborted	The association is released and the reason is logged

4.2.3.MPPS AE

Details of this specific Application Entity is specified in this section.

4.2.3.1.SOP Classes

This Application Entity provides Standard Conformance to the following SOP Classes.

Table 41: SOP Classes for MPPS AE

SOP Class Name	SOP Class UID	SCU	SCP
Verification SOP Class	1.2.840.10008.1.1	No	Yes
Modality Performed Procedure Step SOP Class	1.2.840.10008.3.1.2.3.3	Yes	Yes

Note: Any SOP specific behavior is documented later in the conformance statement in the applicable SOP specific conformance section.

4.2.3.2. Association Policies

Each AE specification contains a description of the general association establishment and acceptance policies of the AE.

4.2.3.2.1. General

The DICOM standard application context is specified below.

Table 42: DICOM Application Context

Description	Value
Application Context Name	1.2.840.10008.3.1.1.1



4.2.3.2.2. Number of Associations

The number of simultaneous associations that an Application Entity may support as an Initiator or Acceptor is specified here.

Table 43: Number of associations as an Association Initiator for this AE

Description	Value
Maximum number of simultaneous associations	1

Table 44: Number of associations as an Association Acceptor for this AE

Description	Value
Maximum number of simultaneous associations	4

4.2.3.2.3. Asynchronous Nature

The implementation supports negotiation of multiple outstanding transactions, along with the maximum number of outstanding transactions supported.

Table 45: Asynchronous nature as an Association Initiator for this AE

Description	Value
Maximum number of outstanding asynchronous transactions	1

4.2.3.2.4. Implementation Identifying Information

The value supplied for Implementation Class UID and version name are documented here.

Table 46: DICOM Implementation Class and Version for MPPS AE

Implementation Class UID	1.2.40.0.13.1.3
Implementation Version Name	dcm4che-5.23.0

4.2.3.2.5. Communication Failure Handling

The behavior of the AE during communication failure is summarized in the next table.

Table 47: Communication Failure Behavior

Exception	Behavior
Timeout e.g. Association aborted,Failed to connect	IntelliBridge Enterprise considers an ARTIM Timeout of 30 seconds as a communication failure

4.2.3.3. Association Initiation Policy

The behavior of this Application Entity is summarized in the next Table.

Table 48: Response Status Handler Behavior

Service Status	Error Code	Further Meaning	Behavior
Success	0000	e.g. Matching is complete	e.g. The SCP has successfully returned all matching information e.g.
Refused	A700	Out of Resources	A response is sent with this status code. Reason is Logged and released association.
@ 0001 Kaninklii	Le Dhiling NIV		

© 2021 Koninklijke Philips N.V. SNIP-IOCC-T-020001.09 (Version 2.1)



Service Status	Error Code	Further Meaning	Behavior
Failure	C000	Unable to process	A response is send with this status code. The reason is logged in the file.
Pending	FF00	Current match is supplied	Matches are continuing; Current match is supplied.
Cancel	FE00	Matching terminated due to Cancel Request	

The Application Entity will respond to a received Association rejection as shown in the next table.

Table 49: Association Rejection response

Result	Source	Reason/Diagnosis	Behavior
1 - rejected-permanent	1 - DICOM UL service- user	1 - no-reason-given	The user is informed. Details are logged in central log file.
		2 - application-context-name-not supported	The user is informed. Details are logged in central log file.
		3 - calling-AE-title-not-recognized	The user is informed. Details are logged in central log file.
		7 - called-AE-title-not-recognized	The user is informed. Details are logged in central log file.
	2 - DICOM UL service- provider	1 - no-reason-given	The user is informed. Details are logged in central log file.
	(ACSE related function)	2 - protocol-version-not-supported	The user is informed. Details are logged in central log file.
	3 - DICOM UL service- provider (Presentation related function)	1 - temporary-congestion	The user is informed. Details are logged in central log file.
		2 - local-limit-exceeded	The user is informed. Details are logged in central log file.
2 - rejected-transient	1 - DICOM UL service- user	1 - no-reason-given	The user is informed. Details are logged in central log file.
		2 - application-context-name-not- supported	The user is informed. Details are logged in central log file.
		3 - calling-AE-title-not-recognized	The user is informed. Details are logged in central log file.
		7 - called-AE-title-not-recognized	The user is informed. Details are logged in central log file.
	2 - DICOM UL service- provider (ACSE related function)	1 - no-reason-given	The user is informed. Details are logged in central log file.
		2 - protocol-version-not-supported	The user is informed. Details are logged in central log file.
	3 - DICOM UL service- provider	1 - temporary-congestion	The user is informed. Details are logged in central log file.
	(Presentation related function)	2 - local-limit-exceeded	The user is informed. Details are logged in central log file.

The behavior of the AE on receiving an Association abort is summarized in the next table.

Table 50: Association Abort Handling

Source	Reason/Diagnosis	Behavior
0 - DICOM UL service-user (initiated abort)	0 - reason-not-specified	When received, terminates the connection and logs the
		event.



Source	Reason/Diagnosis	Behavior
2 - DICOM UL service-provider (initiated abort)	0 - reason-not-specified	When received, terminates the connection and logs the event.
	1 - unrecognized-PDU	When received, terminates the connection and logs the event.
	2 - unexpected-PDU	When received, terminates the connection and logs the event.
	4 - unrecognized-PDU- parameter	When received, terminates the connection and logs the event.
	5 - unexpected-PDU-parameter	When received, terminates the connection and logs the event.
	6 - invalid-PDU-parameter-value	When received, terminates the connection and logs the event.

4.2.3.3.1. (Real-World) Activity – Modality Performed Procedure Step as SCU4.2.3.3.1.1. Description and Sequencing of Activities

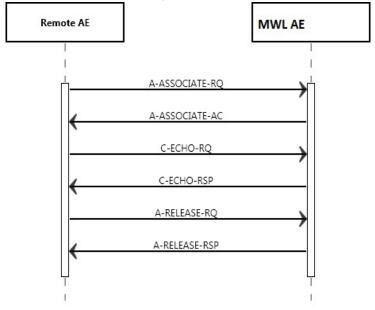
As MPPS SCU IntelliBridge Enterprise accepts the Modality Performed Procedure Step messages from remote SCUs and automatically forward them to remote SCPs as a SCU.

4.2.3.4. Association Acceptance policy

4.2.3.4.1. (Real-World) Activity – Verification as SCP

4.2.3.4.1.1. Description and Sequencing of Activities

The MPPS AE receives application level communication using the C-ECHO command.





4.2.3.4.1.2. Proposed Presentation Contexts

The presentation contexts are defined in the next table.

© 2021 Koninklijke Philips N.V. SNIP-IOCC-T-020001.09 (Version 2.1)



Table 51: Proposed Presentation Contexts for (Real-World) Activity – Verification as SCP

Presentation Context Table					
Abstract	Syntax	Transfer S	Syntax	D. I.	Extended Negotiation
Name	UID	Name List	UID List	Role	
Verification SOP Class 1.2.840.10008.1.1	1.2.840.10008.1.1	Explicit VR Big Endian	1.2.840.10008.1.2.2	SCP Role	None
	Explicit VR Little Endian	1.2.840.10008.1.2.1			
		Implicit VR Little Endian	1.2.840.10008.1.2		

4.2.3.4.1.3. SOP Specific Conformance for Verification SOP Class

The MPPS AE provides standard conformance to Verification SOP Class.

Table 52: Status Response

Service Status	Error Code	Further Meaning	Behavior
Success	0000	Matching is complete	Association will be released. Message logged in IntelliBridge Enterprise
Failure	A900	Identifier does not match SOP Class	Reason will be logged

Table 53: DICOM Command Communication Failure Behavior

Exception	Description
REPLAY TIMEOUT	Reason will be logged
ASSOCIATION ABORTED	Reason will be logged
ASSOCIATION TIMEOUT	Reason will be logged

4.2.3.4.2. (Real-World) Activity – Modality Performed Procedure Step as SCP 4.2.3.4.2.1. Description and Sequencing of Activities



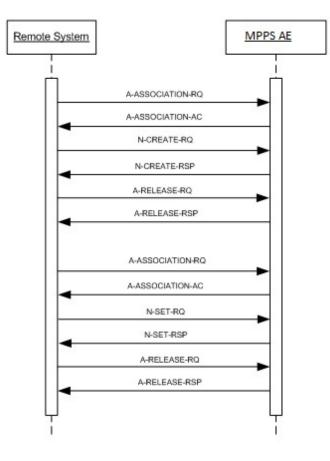


Figure 10: (Real-World) Activity – MPPS as SCP

4.2.3.4.2.2. Accepted Presentation Contexts

The presentation contexts are defined in the next table.

Table 54: Acceptable Presentation Contexts for (Real-World) Activity – Modality Performed Procedure Step as SCP

Presentation Context Table						
Abstract Syntax Transfer Syntax						
Name	UID	Name List	UID List	Role	Extended Negotiation	
Modality Performed Procedure Step SOP Class	1.2.840.10008.3.1.2.3.3	Explicit VR Big Endian	1.2.840.10008.1.2.2	SCP	None	
		Explicit VR Little Endian	1.2.840.10008.1.2.1			
		Implicit VR Little Endian	1.2.840.10008.1.2			

4.2.3.4.2.3. SOP Specific Conformance for Modality Performed Procedure Step SOP Class

This section and sub-section include the manufacturer SOP and Dataset specific information as well the status codes and their corresponding behavior.

4.2.3.4.2.3.1. Dataset Specific Conformance for Modality Performed Procedure Step SOP Class N-CREATE-SCP

Details regarding the Dataset Specific response behavior will be reported in this section. © 2021 Koninklijke Philips N.V. SNIP-IOCC-T-020001.09 (Version 2.1)



This part of the section includes the dataset specific behavior, i.e. error codes, error and exception handling, time-outs, etc.

Table 55: Status Response

Service Status	Error Code	Further Meaning	Behavior
Success	0000	Success	
Failed	0121	Missing attribute value	

4.2.3.4.2.3.2. Dataset Specific Conformance for Modality Performed Procedure Step SOP Class N-SET-SCP

This part of the section includes the dataset specific behavior, i.e. error codes, error and exception handling, time-outs, etc.

Table 56: Status Response

Service Status	Error Code	Further Meaning	Triggering Condition
Success	0000	Success	When the MPPS is completed successfully
Failed	0121	Missing attribute value	When MPPS does not succeed due to missing attribute value

4.2.4. IAN AE

Details of this specific Application Entity is specified in this section.

4.2.4.1.SOP Classes

IAN AE, for its functioning, makes use of following DICOM functions:

- Instance Availability Notification as SCP, which uses N-CREATE as service element.

These DICOM functions will be described in the following subsections.

This Application Entity provides Standard Conformance to the following SOP Classes.

Table 57: SOP Classes for IAN AE

SOP Class Name	SOP Class UID	SCU	SCP
Instance Availability Notification SOP	1.2.840.10008.5.1.4.33	No	Yes

Note: Any SOP specific behavior is documented later in the conformance statement in the applicable SOP specific conformance section.

4.2.4.2.Association Policies

Each AE specification contains a description of the general association establishment and acceptance policies of the AE.

4.2.4.2.1. General

The DICOM standard application context is specified below.



Table 58: DICOM Application Context

Description	Value
Application Context Name	1.2.840.10008.3.1.1.1

4.2.4.2.2. Number of Associations

The number of simultaneous associations that an Application Entity may support as an Acceptor is specified here.

For IntelliBridge Enterprise the maximum number of associations limited by the availability of the system resources. The license number of the external DICOM nodes is one of these limits.

Table 59: Number of associations as an Association Acceptor for this AE

Description	Value
Maximum number of simultaneous associations	5

4.2.4.2.3. Implementation Identifying Information

The value supplied for Implementation Class UID and version name are documented here.

Table 60: DICOM Implementation Class and Version for Instance Availability Notification AE

Implementation Class UID	1.2.40.0.13.1.3
Implementation Version Name	dcm4che-5.23.0

4.2.4.2.4. Communication Failure Handling

The behavior of the AE during communication failure is summarized in the next table.

Table 61: Communication Failure Behavior

Exception	Behavior
ARTIM Timeout	The association is closed and the reason is logged.



4.2.4.3. Association Acceptance Policy

4.2.4.3.1. (Real-World) Activity – Instance Availability Notification as SCP

4.2.4.3.1.1. Description and Sequencing of Activities

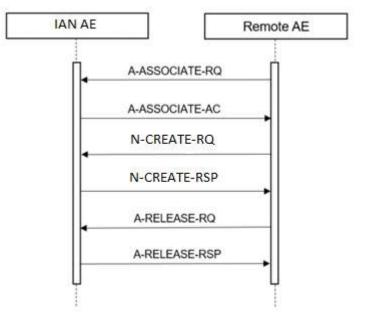


Figure 11: (Real World) Activity – Instance Availability Notification as SCP

For each IAN request the IAN AE accepts an association from the selected peer entity and uses it to receive N-CREATE requests and send subsequent responses. On request of the RDN SCU the association is released.

4.2.4.3.1.1.1. Accepted Presentation Contexts

The presentation contexts are defined in the table below

Table 62: Acceptable Presentation Contexts for (Real-World) Activity – Verification as SCP

Presentation Context Table						
Abstr	act Syntax	Transfer Syntax			Extended	
Name	UID	Name List	UID List	Role	Negotiation	
Instance Availability Notification SOP	1.2.840.10008.5.1.4.33	Explicit VR Little Endian	1.2.840.10008.1.2.1	SCP	None	
		Implicit VR Little Endian	1.2.840.10008.1.2			
		Explicit VR Big Endian	1.2.840.10008.1.2.2			

4.2.4.3.1.1.2. SOP Specific Conformance for Instance Availability Notification SOP Class

This section and sub-section include the manufacturer SOP and Dataset specific information as well the status codes and their corresponding behavior.

4.2.4.3.1.1.2.1. Dataset Specific Conformance for Instance Availability Notification N-CREATE SCP

Details regarding the Dataset Specific response behavior will be reported in this section.

© 2021 Koninklijke Philips N.V. SNIP-IOCC-T-020001.09 (Version 2.1)



This part of the section includes the dataset specific behavior, i.e. error codes, error and exception handling, time-outs, etc.

Table 63: Status Response

Service Status	Error Code	Further Meaning	Behavior
Success	0000	Confirmation	Standard verification response.
Failure	XXXX	Failure	Failure due to other reasons

4.3. Network Interfaces

4.3.1. Physical Network Interfaces

The System provides only DICOM V3.0 TCP/IP Network Communication Support as defined in PS 3.8 of the standard. TCP/IP is the only protocol stack supported.

Supported physical medium include:

IEEE 802.3-1995, 10BASE-T

IEEE 802.3-1995, 100BASE-TX (Fast Ethernet)

IEEE 802.3, 1000BASE-X (Fiber Optic Gigabit Ethernet).

The TCP/IP Stack as supported by the underlying Operating System. The API is the WinSock 2 interface as supported by the underlying Operating System.

4.3.2. Additional Protocols

IntelliBridge Enterprise operates according to DICOM protocols, in the application layer of standardized communications networks. From this perspective the system supports a number of protocol stacks and physical network media. The system supports DICOM protocols on top of the TCP/IP version 4.

A Point-to-Point Protocol (PPP) Connection over dial-up line in the same network is possible.

4.4. Configuration

Any implementation's DICOM conformance may be dependent upon configuration, which takes place at the time of installation. Issues concerning configuration are addressed in this section.

4.4.1. AE Title/Presentation Address Mapping

An important installation issue is the translation from AE title to presentation address. How this is to be performed is described here.

In IntelliBridge Enterprise the local Network, the IP Address and the TCP listen port associated with these AE are configurable. The different AE's in IntelliBridge Enterprise can be configured to use the same AE title.

IntelliBridge Enterprise only accepts associations of AE Titles that are configured in IntelliBridge Enterprise.

Due to variety of network configurations that exist worldwide, no performance guaranties can be given with respect to the time it takes to complete the execution of a job.

4.4.1.1.Local AE Titles

The local AE title mapping and configuration are specified as:

Table 64: AE Title configuration table

Application Entity	Default AE Title	Default TCP/IP Port
Query/Retrieve as SCU AE	QRSCU	1112

© 2021 Koninklijke Philips N.V. SNIP-IOCC-T-020001.09 (Version 2.1)



Application Entity	Default AE Title	Default TCP/IP Port
MWL AE	SCP1	5111
MPPS AE	SCP1	5111
IAN	SCP1	5111

4.4.1.2. Remote AE Title/Presentation Address Mapping

The configuration of the remote application is specified here.

Table 65: Remote AE Title Configuration Table

AE Configuration	Description	Values
Query/Retrieve as SCP AE	Q/R SCU AE Title	
	Store SCP AE Title	
	Q/R SCP AE Title	
	Hostname	
	IP-Address	
	Port number	
MWL AE	Туре	
	AE Title	
	IP Address	
	Port	
	Message Types	
	Called AE Title Required	
	Calling AE Title Required	
MPPS AE	Туре	
	AE Title	
	IP Address	
	Port	
	Message Types	
	Called AE Title Required	
	Calling AE Title Required	
	Calling AE Titles	
	Relay AE Title	
	Relay IP Address	
	Relay Port	

An important installation issue is the translation from AE title to presentation address. How this is to be performed is described here.

4.4.2. Parameters

The specification of important operational parameters, their default value and range (if configurable) are specified here.

Table 23: Configuration Parameters Table

Parameter	Configurable	Default Value
General Parameters		
Max PDU Receive Size		16352
Max PDU Send Size		65535

© 2021 Koninklijke Philips N.V. SNIP-IOCC-T-020001.09 (Version 2.1)



Parameter	Configurable	Default Value
Time-out for completion of a TCP/IP connect request (Low-level timeout).		5s
Time-out awaiting a Response to a DIMSE Request (Low-level timeout).		5s
Supported Transfer Syntaxes (separately configurable for each remote AE		MWL, MPPS, C FIND, C MOVE : - ImplicitVRLittleEndian, - ExplicitVRLittleEndian, - ExplicitVRBigEndianRetired C ECHO : - ImplicitVRLittleEndian
Query/Retrieve Parameters (SCU and SCP)		
Maximum Number of simultaneous Associations (SCU)	Yes	4
Q/R SCU DICOM Timeout (SCU)	No	3 seconds
Q/R SCU Retrieve Timeout (SCU)	No	5s



DICOM Conformance Statement IntelliBridge Enterprise B.15 Doc Id : HSDP-823336 Doc status : Approved

5. Media Interchange

Not applicable.



6. Support of Character Sets

Any support for character sets in Network and Media services is described here.

Table 67: Supported DICOM Character Sets

Character Set Description	Defined Term	ESC Sequence	ISO Registration Number	Code Eleme nt	Character Set
Latin alphabet No. 1	ISO 2022 IR 100	ESC 02/08 04/02	ISO-IR 6	G0	ISO 646
		ESC 02/13 04/01	ISO-IR 100	G1	Supplementary set of ISO 8859
Latin alphabet No. 2	ISO 2022 IR 101	ESC 02/08 04/02	ISO-IR 6	G0	ISO 646
		ESC 02/13 04/02	ISO-IR 101	G1	Supplementary set of ISO 8859
Latin alphabet No. 3	ISO 2022 IR 109	ESC 02/08 04/02	ISO-IR 6	G0	ISO 646
		ESC 02/13 04/03	ISO-IR 109	G1	Supplementary set of ISO 8859
Latin alphabet No. 4	ISO 2022 IR 110	ESC 02/08 04/02	ISO-IR 6	G0	ISO 646
		ESC 02/13 04/04	ISO-IR 110	G1	Supplementary set of ISO 8859



7. Security

7.1. Security Profiles

If configured IntelliBridge Enterprise System supports the following security measures: • Secure transport using TLS

7.1.1. Security use Profiles

Not supported

7.1.2. DICOM TLS Transport Connection Profiles

Secure communication is a "mode of operation" of the IntelliBridge Enterprise System supported by the implementation of the DICOM TLS 1.1 and TLS 1.2 Secure Transport Connection Profile. This functionality will be used by the nodes that can authenticate each other before they exchange DICOM information. For secure communication the TLS protocol v1.1. and v1.2 is used which provides message authentication, integrity, confidentiality, and replay protection. Confidentiality is optional and can be controlled by the encryption settings.

The IntelliBridge Enterprise System may communicate using the following Cipher Suites:

- 1. TLS_RSA_WITH_AES_256_CBC_SHA
- 2. TLS_RSA_WITH_AES_128_CBC_SHA

The IntelliBridge Enterprise System supports X.509 certificates. The following TLS Certification checks will be done (TLS Handshake). The machine (either server or client) that will send its certificate will:

- 1. Choose the certificate according to Common Name (CN) value in the Subject-field. This name is case-sensitive. All present certificates should have unique CN names.
- 2. The server verifies
 - that the client certificate is a X.509 certificate which is not tampered with
 - that the client certificate is in the list of trusted certificates
 - that the client certificate is not expired (present time is between "Valid From" and "Valid To" fields of the X.509 certificate)
 - that the client certificate has the correct purpose (at least the Client Authentication purpose)
- 3. The client verifies
 - that the server certificate is a X.509 certificate which is not tampered with
 - that the server certificate is in the list of trusted certificates
 - that the server certificate is not expired (present time is between "Valid From" and "Valid To" fields of the X.509 certificate)
 - that the server certificate has the correct purpose (at least Server Authentication purpose)

No verification is done on:

- revocation of certificates
- limiting the connection to a limited set of IP-addresses.

Node authentication with or without encryption is only possible when both nodes have:

- an access to their own private keys
- an access to a copy of the certificate of the other node containing its public key

The IntelliBridge Enterprise System can only read certificates from the certificate stores of the HKEY_LOCAL_MACHINE registry key. It is the responsibility of the Hospital to setup and maintain the certificate stores. This includes the removal of revoked certificates and certificate updates prior to their expiration. Since neither X.500 directories, Lightweight Directory Access Protocol (LDAP) nor Certificate Revocation Lists (CRLs) are supported, the whole certificate chain needs to be replaced after a security breach. Figure 12 presents the message flow of TLS handshake supported by the IntelliBridge Enterprise System.



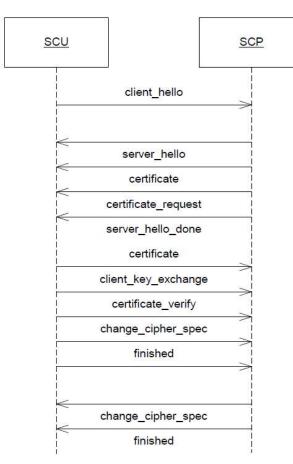


Figure 12 Message flow of TLS handshake

7.1.3. Digital Signature Profiles

Not supported

7.1.4. Media Storage Security Profiles

Not supported

7.1.5. Attribute Confidentiality Profiles

Not supported

7.1.6. Network Address Management Profiles

Not supported

7.1.7. Time Synchronization Profiles

Not supported

7.1.8. Application Configuration Management Profiles

Not supported

© 2021 Koninklijke Philips N.V. SNIP-IOCC-T-020001.09 (Version 2.1)



7.1.9. Audit Trail Profiles

Not supported

7.2. Association Level Security

Not supported

7.3. Application Level Security

Not supported

8. Annexes for "PDF_REPORT" creation

8.1. IOD Contents

8.1.1.Created SOP Instance

This section specifies each IOD created by this application.

This section specifies each IOD created (including private IOD's). It should specify the attribute name, tag, VR, and value. The value should specify the range and source (e.g. user input, Modality Worklist, automatically generated, etc.). For content items in templates, the range and source of the concept name and concept values should be specified. Whether the value is always present or not shall be specified.

Abbreviations used in the IOD tables for the column "Presence of Module" are:

ALWAYS	The module is always present
CONDITIONAL	The module is used under specified condition

Abbreviations used in the Module table for the column "Presence of Value" are:

ALWAYS	The attribute is always present with a value
EMPTY	The attribute is always present without any value (attribute sent zero length)
VNAP	The attribute is always present and its Value is Not Always Present
	(attribute sent zero length if no value is present)
ANAP	The attribute is present under specified condition – if present then it will always have a value
The abbreviation	ns used in the Module table for the column "Source" are:
AUTO	The attribute value is generated automatically
CONFIG	The attribute value source is a configurable parameter
COPY	The attribute value source is another SOP instance
FIXED	The attribute value is hard-coded in the application
IMPLICIT	The attribute value source is a user-implicit setting
MPPS	The attribute value is the same as that use for Modality Performed Procedure Step
MWL	The attribute value source is a Modality Worklist
USER	The attribute value source is explicit user input

8.1.1.1.List of created SOP Classes

Table 24: List of created SOP Classes

SOP Class Name	SOP Class UID			
Encapsulated PDF Storage SOP Class	1.2.840.10008.5.1.4.1.1.104.1			



8.1.1.2. Encapsulated PDF Storage SOP Class

Table 69: IOD of Created Encapsulated PDF Storage SOP Class Instances

Information Entity	Module	Presence Of Module
Patient	Patient Module	ALWAYS
Study	General Study Module	ALWAYS
	Patient Study Module	CONDITIONAL
Series	Encapsulated Document Series Module	ALWAYS
Equipment	General Equipment Module	ALWAYS
	SC Equipment Module	ALWAYS
Image	Encapsulated Document Module	ALWAYS
	SOP Common Module	ALWAYS

Table 70: Patient Module

Attribute Name	Tag	VR	Value	Presence of Value	Source	Comment
Patient's Name	0010,0010	PN		VNAP	COPY	-
Patient ID	0010,0020	LO		VNAP	COPY	-
Issuer of Patient ID	0010,0021	LO		ANAP	AUTO	-
Patient's Birth Date	0010,0030	DA		VNAP	COPY	-
Patient's Birth Time	0010,0032	ТМ		ANAP	COPY	-
Patient's Sex	0010,0040	CS	F, M, O	VNAP	COPY	-
Other Patient Names	0010,1001	PN		ANAP	COPY	-
Ethnic Group	0010,2160	SH		ANAP	COPY	-
Patient Comments	0010,4000	LT		ANAP		

Table 71: General Study Module

Attribute Name	Tag	VR	Value	Presence of Value	Source	Comment
Study Date	0008,0020	DA		VNAP	AUTO	-
Study Time	0008,0030	ТМ		VNAP	AUTO	-
Accession Number	0008,0050	SH		VNAP	AUTO	EMPTY
Referring Physician's Name	0008,0090	PN		VNAP	COPY	
Study Instance UID	0020,000D	UI		ALWAYS	COPY	-
Study ID	0020,0010	SH		VNAP	COPY	-

Table 72: Patient Study Module

	Тад	VR	Value	Presence of Value	Source	Comment
Admitting Diagnoses	0008,1080	LO		ANAP	COPY	-
Description						

Table 73: Encapsulated Document Series Module

	Тад	VR	Value	Presence of Value	Source	Comment
Modality	0008,0060	CS		ALWAYS	AUTO	-
Series Instance UID	0020,000E	UI		ALWAYS	AUTO	-
Series Number	0020,0011	IS		ALWAYS	AUTO	-



Table 74: General Equipment Module

		_						
Attribute Name	Тад	VR	Value	Presence of Value	Source	Comment		
Manufacturer	0008,0070	LO	Philips	VNAP	AUTO	-		
Table 75: SC Equipment Module								
Attribute Name	Тад	VR	Value	Presence of Value	Source	Comment		
Modality	0008,0060	CS		ANAP	AUTO	-		
Conversion Type	0008,0064	CS	WSD	ALWAYS	AUTO	-		
Table 76: Encapsulated Document Module								
Attribute Name	Тад	VR	Value	Presence of Value	Source	Comment		
Content Date	0008,0023	DA		VNAP	AUTO	-		
Acquisition Datetime	0008,002A	DT		VNAP	AUTO	-		
Content Time	0008,0033	TM		VNAP	AUTO	-		
Instance Number	0020,0013	IS		ALWAYS	AUTO	-		
Burned In Annotation	0028,0301	CS	YES	ALWAYS	AUTO	-		
Concept Name Code Sequence	0040,A043	SQ		VNAP	AUTO	-		
Document Title	0042,0010	ST		VNAP	AUTO	-		
Encapsulated Document	0042,0011	OB		ALWAYS	AUTO	-		
MIME Type of Encapsulated Document	0042,0012	LO	application/pdf	ALWAYS	AUTO	-		

Table 77: SOP Common Module

Attribute Name	Тад	VR	Value	Presence of Value	Source	Comment
Specific Character Set	0008,0005	CS	ISO_IR 100	ANAP	COPY	
SOP Class UID	0008,0016	UI	1.2.840.10008.5.1.4.1.1. 104.1	ALWAYS	AUTO	-
SOP Instance UID	0008,0018	UI		ALWAYS	AUTO	-
Instance Number	0020,0013	IS		ANAP	AUTO	

8.1.2. Usage of Attributes from Received IOD

Not applicable.

8.1.3. Attribute Mapping

Not applicable.

8.1.4. Coerced/Modified fields

Not applicable.

8.2. Data Dictionary of Private Attributes

Not applicable.



8.3. Coded Terminology and Templates

Not applicable.

8.3.1.Context Groups

Not applicable.

8.3.2. Template Specifications

Not applicable.

8.3.3. Private code definitions

Not applicable.

8.4. Grayscale Image consistency

Not applicable.

8.5. Standard Extended/Specialized/Private SOPs

Not Applicable

8.6. Private Transfer Syntaxes

Not applicable.



- This part of the page is left intentionally empty -

Issued by: Philips Medical Systems Nederland B.V. Veenpluis 6 5684 PC Best The Netherlands Note that the address is also known as "Veenpluis 4-6", which refers to the same physical location.

Internet: <u>https://www.philips.com/healthcare/about/customer-support</u> Doc Id: *HSDP-823336* Date: 22-OCT-2021

