Register your product and get support at www.philips.com/welcome

SBA3010/37



User manual

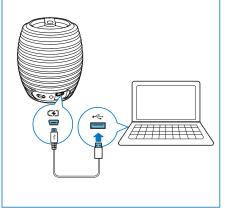
PHILIPS

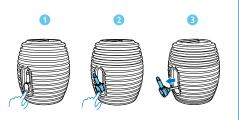


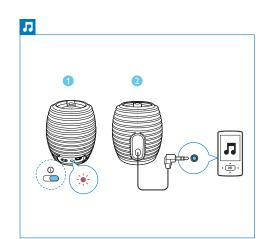


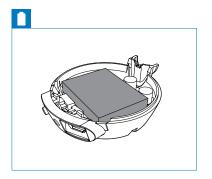












Important

Safety

Important Safety Instructions

- Read these instructions
 - Keep these instructions.
 - Heed all warnings. Follow all instructions
 - Do not use this apparatus near water.
- 1 2 3 4 5 6 7 Clean only with dry cloth. Do not block any ventilation openings. Install in accordance with the manufacturer's instructions.
- (8) Do not install near any heat sources such as radiators, heat registers, stoves, or other apparatus (including amplifiers) that
 - produce heat. Only use attachments/accessories specified by the manufacturer. Refer all servicing to qualified service personnel. Servicing is

required when the apparatus has been damaged in any way, such as power-supply cord or plug is damaged, liquid has been spilled

- or objects have fallen into the apparatus, the apparatus has been exposed to rain or moisture, does not operate normally, or has
- been dropped. Apparatus shall not be exposed to dripping or splashing.
- Do not place any sources of danger on the apparatus (e.g. liquid filled objects, lighted candles).



- Never remove the casing of this apparatus.
- Never lubricate any part of this apparatus.
- Never place this apparatus on other electrical equipment.

Notice

Any changes or modifications made to this device that are not expressly approved by Philips Consumer Lifestyle may void the user's authority to operate the equipment.

This device complies with Part 15 of the FCC Rules. Operation is subject to the following two conditions:

- 1 this device may not cause harmful interference, and
- 2 this device must accept any interference received, including interference that may cause undesired operation.

This equipment has been tested and found to comply with the limits for a Class B digital device, pursuant to part 15 of the FCC Rules and ICES-003 of Industry Canada . These limits are designed to provide reasonable protection against harmful interference in a residential installation. This equipment generates, uses, and can radiate radio frequency energy and, if not installed and used in accordance with the instruction manual, may cause harmful interference to radio communications.

However, there is no guarantee that interference will not occur in a particular installation. If this equipment does cause harmful interference to radio or television reception, which can be determined by turning the equipment off and on, the user is encouraged to try to correct the interference by one or more of the following measures:

- Relocate the receiving antenna.
- Increase the separation between equipment and receiver.

- Connect the equipment into an outlet on a circuit different from that to which the receiver is connected.
- $\bullet\,$ Consult the dealer or an experienced radio/TV technician for help.

Disposal of your old product

Your product is designed and manufactured with high quality materials and components, which can be recycled and reused. Never dispose of your product with other household waste. Please inform yourself about the local rules on the separate collection of electrical and electronic products and batteries. The correct disposal of these products helps prevent potentially negative consequences on the environment and human health. Your product contains batteries, which cannot be disposed of with

normal household waste. Please inform yourself about the local rules on separate collection of batteries. The correct disposal of batteries helps prevent potentially negative consequences on the environment and human health.

Please visit www.recycle.philips.com for additional information on a recycling center in your area.

Always bring your product to a professional to remove the built-in battery.

Environmental information

All unnecessary packaging has been omitted. We have tried to make the packaging easy to separate into three materials: cardboard (box), polystyrene foam (buffer) and polyethylene (bags, protective foam sheet.) Your system consists of materials which can be recycled and reused if disassembled by a specialized company. Please observe the local regulations regarding the disposal of packaging materials, exhausted batteries and old equipment.



The type plate is located on the bottom of the apparatus.

2 Get started

Always follow the instructions in this chapter in sequence.

If you contact Philips, you will be asked for the model and serial number of this apparatus. The model number and serial number are on the bottom of the apparatus. Write the numbers here:

Model No.	
Serial No.	

Power supply

The speaker can operate on built-in rechargeable battery.

To recharge the built-in battery:

Connect your speaker with PC through supplied USB cable.

- → The power indicator turns on.
- The power indicator turns off when it's fully charged.

Play

- 1 Pull the audio input plug out of the speaker.
- 2 Slide the switch to turn the speaker on.
 - → The LED lights up.
- 3 Connect the speaker to your device with the audio input plug.
- 4 Adjust the volume and navigate your audio content on your device.
- 5 After use, disconnect your device from the speaker and slide the switch to turn the speaker off.

3 Product information



Product information is subject to change without prior notice.

Specifications

Rated Output Power 2W RMS
Signal to Noise Ratio >70dB
Distortions <1%

Aux-in Link 600 mV RMS, 10 kohm

General information

 DC power input
 USB 5V 500mA

 Built-in Li-Polymer battery
 3.7V 500mAH

 Battery working time
 >8 hours

Dimensions-Main Unit (diameter x height) D65.8mm * H76.6mm

Weight- Main Unit 0.208 kg

4 Troubleshooting



Never remove the casing of this apparatus.

To keep the warranty valid, never try to repair the system yourself. If you encounter problems when using this apparatus, check the following points before requesting service. If the problem remains unsolved, go to the Philips web site (www.philips.com/welcome). When you contact Philips, ensure that the apparatus is nearby and the model number and serial number are available.

No power

Recharge your speaker.

No sound

Adjust volume on your device.

No response from the speaker

Restart the speaker.





All registered and unregistered trademarks are property of their respective owners.

© 2012 Koninklijke Philips Electronics N.V. All rights reserved.

