WAC3500 WAC3500D

Quick start guide




PHILIPS






What's in the box



Wireless Music Center WAC3500



Remote control 2 x AAA batteries



PC Suite CD



Quick start guide

1 Const

PHILIPS

1 x Ethernet cable

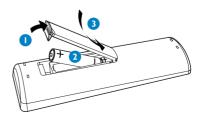


1 x FM wire antenna



1 x AC Power cord







iPod docking cradle + 8 x iPod dock adaptor (for WAC3500D)

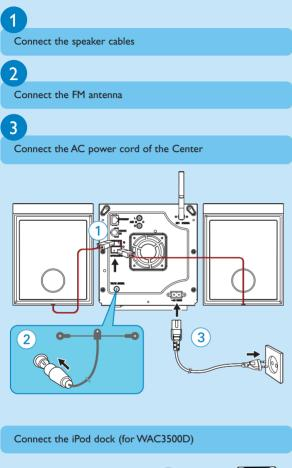


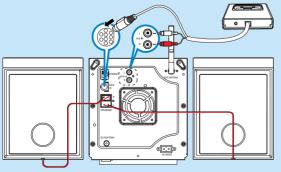
User manual

Connect to your PC









Tip:

• See the User Manual for how to connect other equipment to the Center



For playback on the Center, you can use:

- All pre-recorded audio CDs
- All finalized audio CDR and CDRW discs
- MP3/WMA/M4A-CDs (CD-R/CD-RW with MP3/WMA/M4A files)

tion service database via the Internet. For details, see User

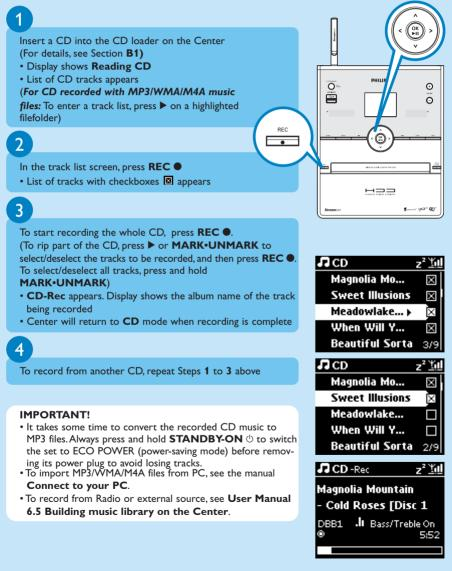
Manual 12 Gracenote CD Information

1	
To switch on the Center, press STANDBY-ON/ECO POWER ()	ĵ
2	
 a. Press OPEN • CLOSE ▲ on the set to open the CD compartment b. Insert a disc with the printed side facing up c. Press OPEN • CLOSE ▲ again to close the compartment • Display shows Reading CD • List of CD tracks appears (For CD recorded with MP3/WMA/M4A music files: To enter a track list, press ▶ on a highlighted file folder) 	OPEN- CLOSE
3	
Use the navigation controls $\blacktriangle \checkmark \checkmark \checkmark \flat$ to select a track or album	
4	MP2CDCD HD FM TUNER HOME
Press OK / HI to start playback	
5	
To stop playback, press STOP	
6	
To remove the CD, press OPEN • CLOSE ▲	SCROLL VOL
 Tip: WAC3500 allows you to check if the current CD information can be found in the latest Gracenote® music recogni- 	



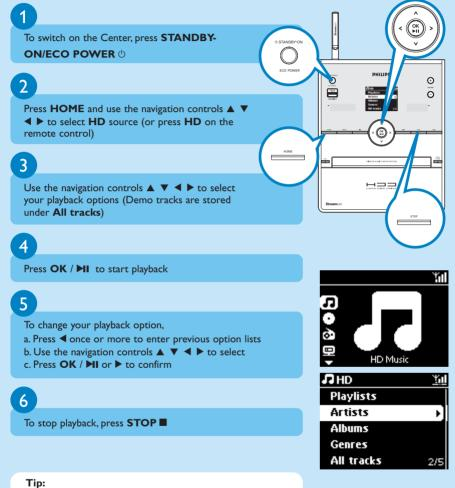
Build your music library on the hard disk in the Center by Recording from CDs, Importing MP3/WMA/M4A files from PC or Recording from Radio or external source.

Recording from CDs





You can centrally store up to 1500 audio CDs in the 80GB hard disk on the Center

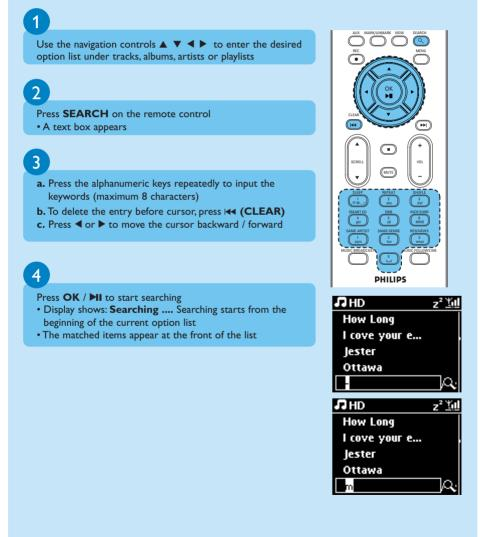


• Available storage space for music is around 75GB, due to capacity reserved for system purpose



Search by keywords

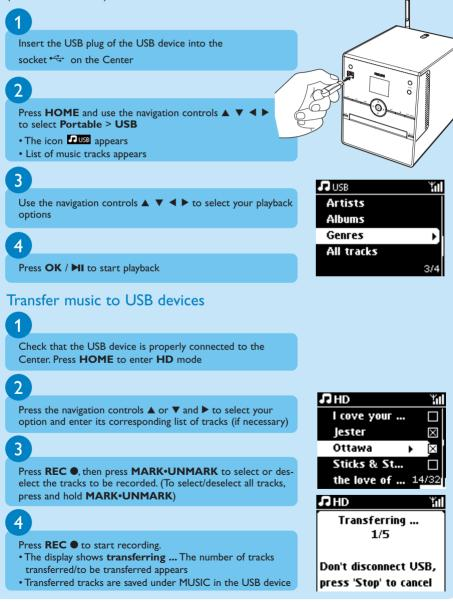
The keyword should be the first letter or first word of the title of the track you wish to search for. By inputting a keyword, you can quickly find all the items containing the word.





Play music from USB devices

You can use USB flash memory (USB 2.0 or USB1.1) and USB flash players (USB 2.0 or USB1.1) with the Center.





1

Check that your iPod player is properly connected to the Center (See $\textbf{Section}\,\textbf{A})$



Check that the Center is switched on or is already in standby mode

3

Press **HOME** to enter the main menu and use the navigation controls \blacktriangle or \triangledown and \triangleright to select **Portable** > **iPod**

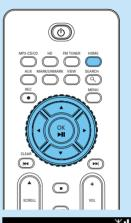
4

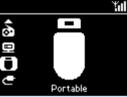
iPod player:

a. turn down the volume to avoid noise distortion b. press the PLAY key to start playback

5

To adjust the volume, press **VOL+/-** or use the sound controls on your iPod









Listen to FM Radio

Press **HOME** and use the navigation controls ▲ ▼ ◀ ▶ to select **Radio** > **FM Tuner** (or press **FM TUNER** on the remote control)



1

a. Press MENU

- **b.** Press \blacktriangle or \blacktriangledown and \triangleright to select Autostore radio
- The display shows: **Autostore Please wait...** After all available stations are stored, the first autostored preset station will play automatically
- You can store up to 60 preset radio stations in the memory (including a maximum of 10 RDS stations).

3

- a. Press ▶ to enter the list of preset stations
- b. Use the navigation controls \blacktriangle or \blacktriangledown followed by \blacktriangleright to select the desired station







You can add up to 5 Philips Wireless Music Stations (sold separately) to the center to build up your wireless music system. With this system, you will have the freedom to enjoy your favorite music anywhere at home.







Music follows me



Music broadcast

My Room, My Music

Anyone - or everyone - can have access to the entire CD collection and enjoy what they want, when they want - in the room of their choice

Music Follows Me

This feature allows you to enjoy music as you move from room to room, without having to navigate and start playback of your chosen tracks all over again. (For details, see **User Manual 15. Expandable features**)

Music Broadcast

This feature lets you send your choice of music to every Wireless Music Station in your home simultaneously - at the touch of a button. (For details, see **User Manual 15. Expandable features**)



Need help? www.philips.com/support

or

call our helpdesk

Country	Helpdesk	Tariff / min	Keep ready
österreich	0820 901115	€0.20	Das Kaufdatum, Modellnummer und Seriennummer
Belgique	070 253 010	€0.17	La date d'achat la référence et le numéro de série du produit
Canada	1-800-661-6162 (Francophone) 1-888-744-5477 (English / Spanish)	Free	Date of Purchase. Model number and Serial number
Danmark	3525 8761	Local tariff	Forbrugeren's indkøbsdato, type/model-og serienummer
Suomi	09 2290 1908	Local tariff	Ostopäivä ja tarkka mallinumero ja sarjanumero
France	08 9165 0006	€0.23	La date d'achat la référence et le numéro de série du produit
Deutschland	0180 5 007 532	€0.20	Das Kaufdatum, Modellnummer und Serial nummer
Ελλάδα	0 0800 3122 1223	Free	Την ημερομηνία αγοράς και Τον ακριβή κωδικό μοντέλου και Τον αριθμό σειράς του προϊόντος σας
Ireland	01 601 1161	Local tariff	Date of Purchase. Model number and Serial number
Italia	199 404 042	€0.21	La data di acquisto, numero di modello e numero di serie
Luxembourg	26 84 30 00	Local tariff	La data d'achat, la référence et le numéro de série du produit
Nederland	0900 0400 063	€0.20	De datum van aankoop, modelnummer en serienummer
Norge	2270 8250	Local tariff	Datoen da du kjøpte produktet & modellnummer & serienummeret
Portugal	2 1359 1440	Local tariff	A data de compra, número do modelo e número de série
España	902 888 785	€0.15	Fecha de compra e número del modelo e número de serie
Sweden	08 632 0016	Local tariff	Inköpsdatum, modellnummer och serienummer
Schweiz	02 2310 2116		Das Kaufdatum und Modellnummer und Seriennummer
UK	0906 1010 017	£0.15	Date of Purchase, Model number and Serial number
USA	1-888-744-5477	Free	Date of Purchase, Model number and Serial number



© Royal Philips Electronics N.V. 2007 All rights reserved.

> 3141 075 21941 www.philips.com

