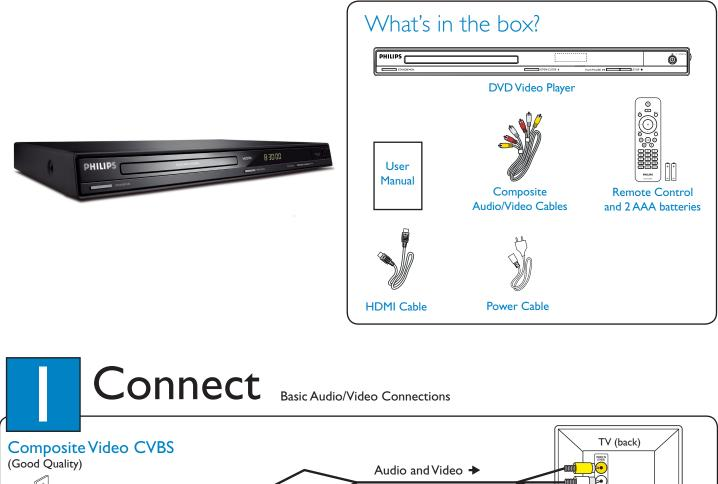
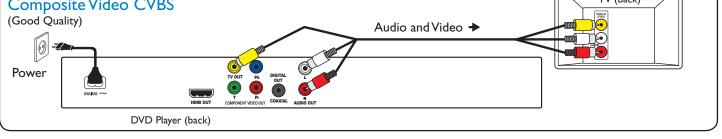
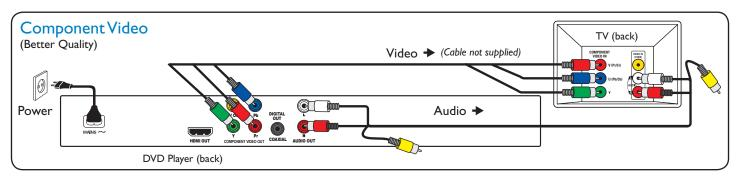
# Quick Start Guide

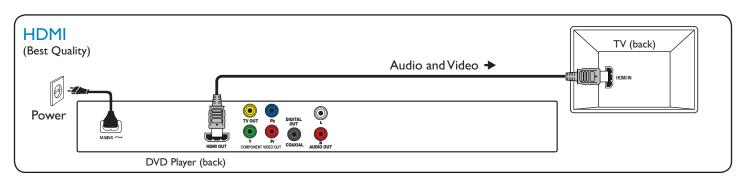




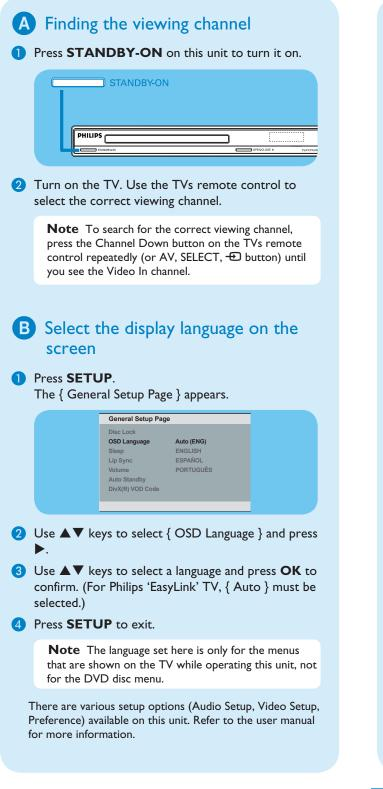
OR



OR







### Need help?

User Manual

See the user manual that came with your  $\ensuremath{\mathsf{Philips}}$   $\ensuremath{\mathsf{DVD}}$   $\ensuremath{\mathsf{Player}}.$ 

#### Online

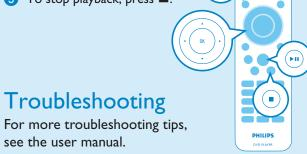
Register your product and get support at www.philips.com/welcome.



## A Start disc playback

 Playback may start automatically when a disc has been loaded in the disc tray.

- 2 Press ►II to start playback.
- 3 To stop playback, press ■.



#### No power

- Check if the AC power cord is properly connected.
- Press the STANDBY-ON on the front panel of this unit to turn on the power.

#### No picture

• Check connection to TV and ensure the plugs are firmly in place.

#### No sound or distorted sound

- Check audio connections and make sure that the connected audio device is turned on.
- For HDMI connection, check if your TVs HDMI or Digital setting is set to ON. Contact your TV manufacturer for detailed information.

#### Remote control does not work

- Check the batteries are loaded correctly or replace the batteries with new ones.
- Reduce the distance between the remote control and this unit.
- Point the remote control directly toward the IR sensor.



2008 © Koninklijke Philips N.V. All rights reserved.

www.philips.com sgptt-0809/55\_03

