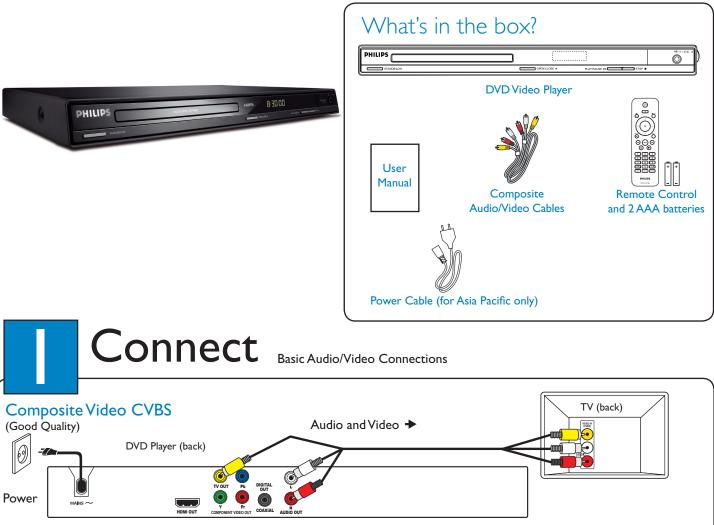
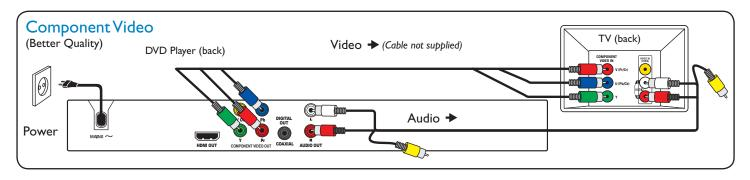
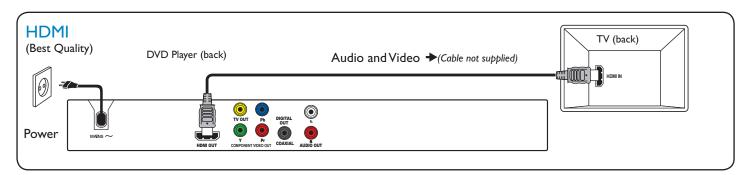
Quick Start Guide



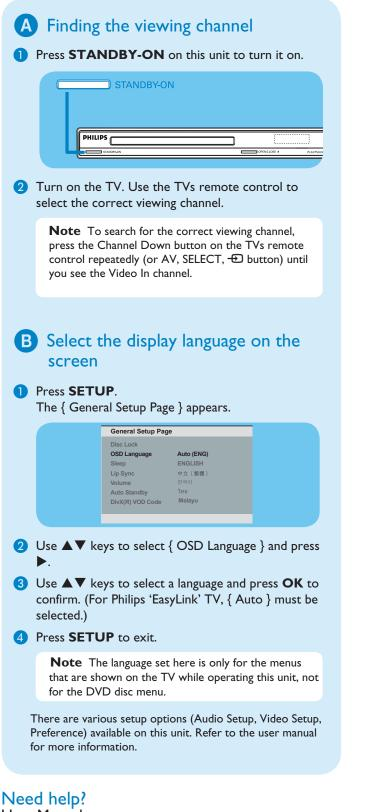
OR



OR







User Manual

See the user manual that came with your Philips DVD Player.

Online

Register your product and get support at www.philips.com/welcome.



A Start disc playback

1 Playback may start automatically when a disc has been loaded in the disc tray.

> **Note** If a disc menu appears on the TV, use $\blacksquare \blacksquare \blacksquare \blacksquare$ keys to navigate in the DVD menu.

- 2 Press ►II to start playback.
- 3 To stop playback, press 🔳.



No power

see the user manual.

- Check if the AC power cord is properly connected.
- Press STANDBY-ON on the front panel of this unit to turn on the power.

No picture

Check connection to TV and ensure the plugs are firmly in place.

No sound or distorted sound

- Check audio connections and make sure that the connected audio device is turned on.
- For HDMI connection, check if your TVs HDMI or Digital setting is set to ON. Contact your TV manufacturer for detailed information.

Remote control does not work

- Check the batteries are loaded correctly or replace the batteries with new ones.
- Reduce the distance between the remote control and this unit.
- Point the remote control directly toward the IR sensor.

PHILIPS

2008 © Koninklijke Philips N.V. All rights reserved.

www.philips.com sgptt-0811/96_98_03

Be responsible Respect copyrights