

#### AZ1840

### 1 Choosing Power Supply

- a Connect the AC power cord to the AC~ MAINS inlet and the wall socket.
  OR-
- b Open the **battery door** and insert 6x D batteries (not included).

### ) Listening to Radio

- a Press **SOURCE** on the system repeatedly (or **TUNER** on the remote control) to select TUNER (FM or MW).
- b Press PROG for more than two seconds to program all available stations in order of waveband.
- c Press PRESET ▲/▼ on the remote control until the desired preset station is displayed.

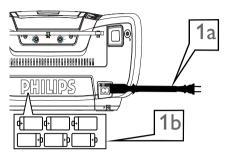
# 3 Playing a disc

This player plays Audio Discs including CD-R/CD-RW, MP3-CD and WMA.

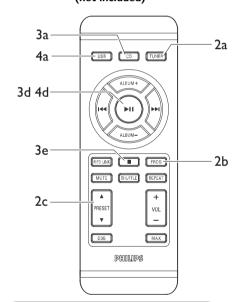
- a Press SOURCE on the system repeatedly (or CD on the remote control) to select CD.
- b Open the disc door.
- c Insert a disc with the printed side facing up and close the door.
- d Press ►II to start playback.
- e To stop disc playback, press **■**.



# **PHILIPS**



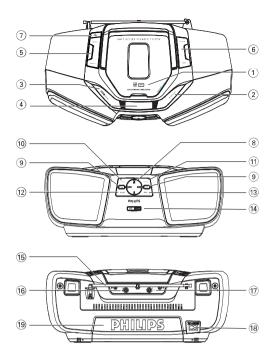
R-20, UM-1 or D-cells (not included)



## 4 Playing a USB device

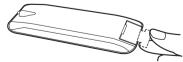
- a Press SOURCE on the system repeatedly (or USB on the remote control) to select USB.
- c Plug a compatible USB mass storage device to AZ1840's USB port marked\*\*
- d Press ►II on your AZ1840 to start play.





- 1 PUSH TO OPEN opens/closes the CD door.
- (2) **POWER ON/OFF** switches the set on or off.
- MAX SOUND activates or deactivates the optimal mix of various sound features.
- 4 **Display panel** shows the status of the set.
- 5 **VOLUME+/-** adjusts volume level.
- **⑥ TUNING +/-** tunes to radio stations.
- 7) **DBB** turns the bass enhancement on/off.
- - ▶ I — selects the next/previous track.
    - searches forwards/backwards (press and hold the button) within the current track.
  - stops disc/USB playback.
    - erases a program.
- 9 ALB -/+ MP3-CD/USB: select albums.
  - MW/FM: selects a preset radio station (up, down).

- 10 **PROG** programs tracks and reviews the program.
- (1) **SOURCE** selects CD, USB, FM, MW or MP3 LINK source of sound.
- (2) SHUFFLE plays all CD/USB tracks in random order.
- (3) REPEAT selects repeat modes.
- USB port connects an external USB mass storage device.
- (15) **Telescopic antenna** improves FM reception.
- 16) Headphone jack connects a headphone.
- (17) MP3 LINK inlet for external audio source.
- 18) AC MAINS~ inlet for power cord.
- (9) Battery compartment for 6 batteries, type R-20/ UM-1/ D-cells.



Removing the insulation plastic tab before use