Always there to help you

Register your product and get support at www.philips.com/support



HTL2101X



Quick start guide








- **EN** Before using your product, read all accompanying safety information.
- **PT-BR** Antes de usar o produto, leia todas as informações de segurança em anexo.

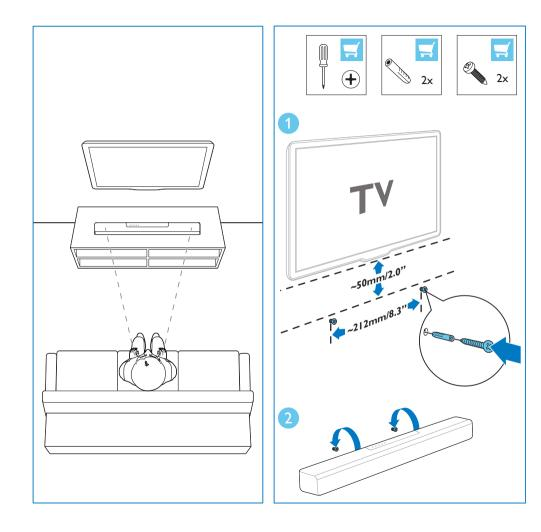
<u></u>		PHILIPS	autoritemetare	
	-			







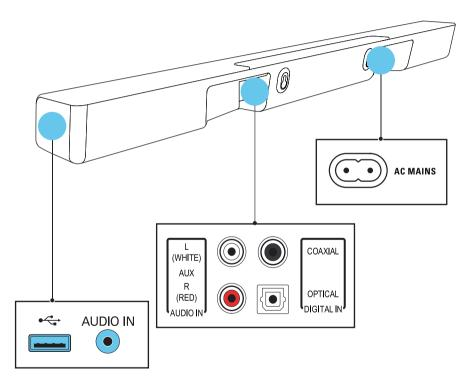
- **EN** Position the SoundBar Wall mount the SoundBar (optional)
- PT-BR Posição do SoundBar: Montagem do SoundBar na parede (opcional)



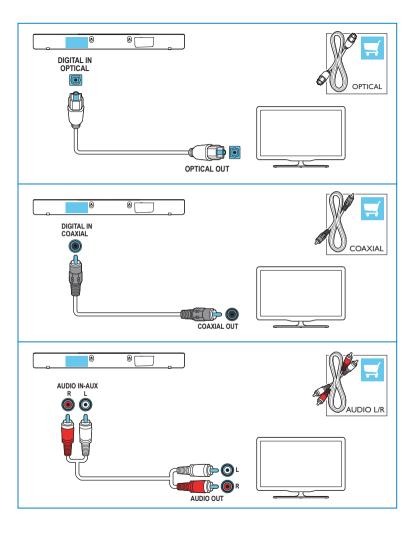


EN Connect the SoundBar

PT-BR Conectar SoundBar



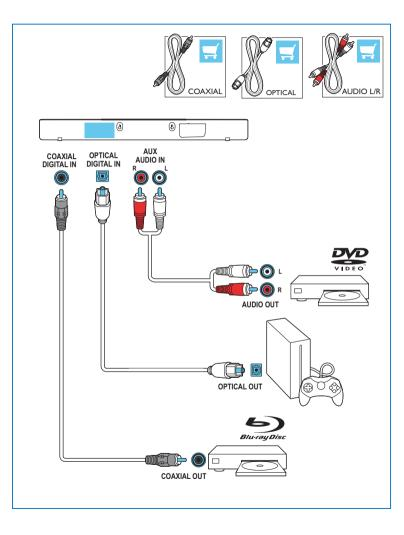
- **EN** Hear audio from TV in one of the following ways (Mute your TV).
- PT-BR Ouça o áudio da TV em uma das seguintes formas (Irá sileciar sua TV)





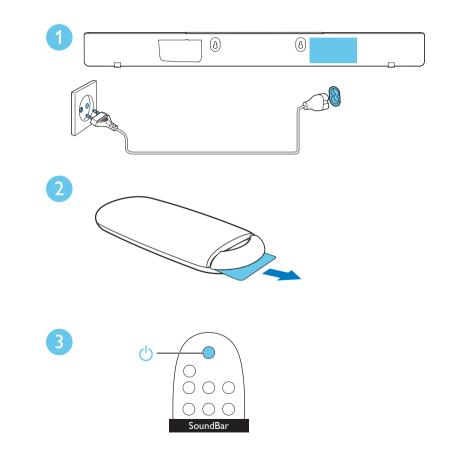
EN Enjoy audio from your devices

PT-BR Desfrute de áudio a partir de seus dispositivos



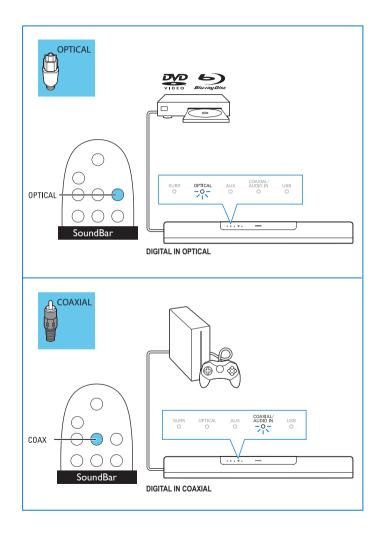
EN Switch on the SoundBar

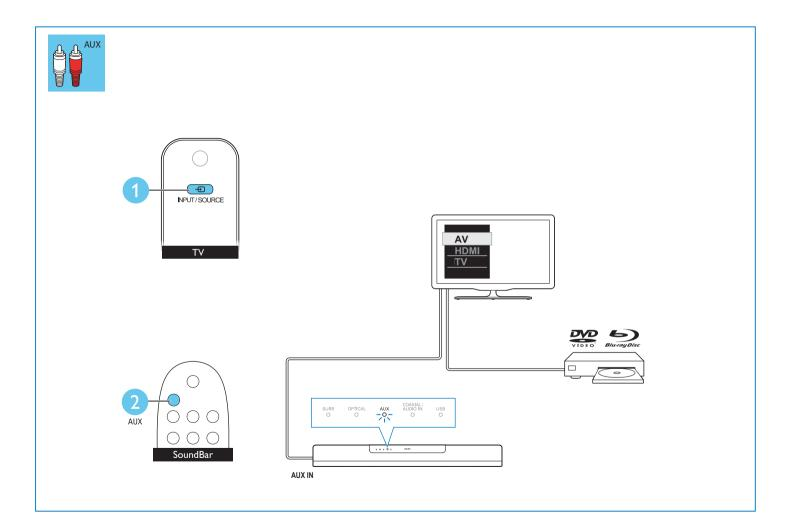
PT-BR Ligar o SoundBar

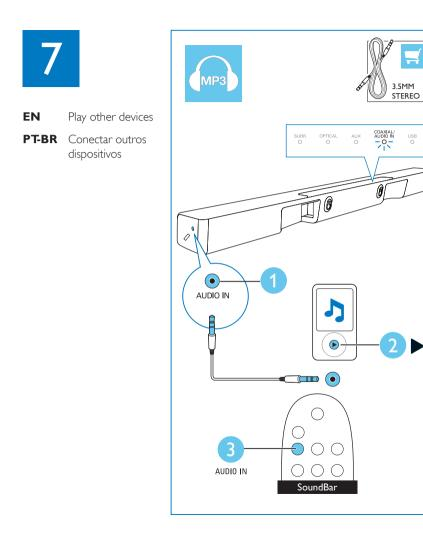


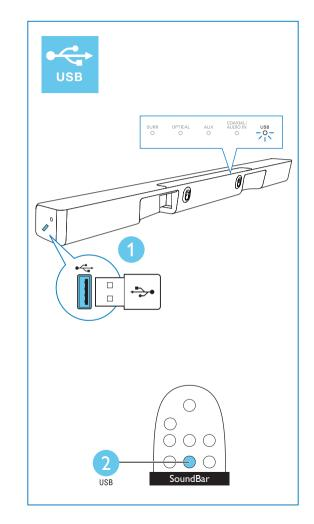
EN Select the correct audio source

PT-BR Selecione a fonte de áudio correta









USB O



- **EN** For more information about using this product, visit www.philips.com/support
- PT-BR Faça o download de atualizações do software e do manual do usuário em www.philips.com.br/suporte





Manufactured under license from Dolby Laboratories. Dolby and the double-D symbol are trademarks of Dolby Laboratories.



Specifications are subject to change without notice

2014 © WOOX Innovations Limited. All rights reserved.

This product was brought to the market by WOOX Innovations Limited or one of its affiliates, further referred to in this document as WOOX Innovations, and is the manufacturer of the product. WOOX Innovations is the warrantor in relation to the product with which this booklet was packaged. Philips and the Philips Shield Emblem are registered trademarks of Koninklijke Philips N.V.



HTL2101X_78_QSG_V1.0