www.philips.com/support

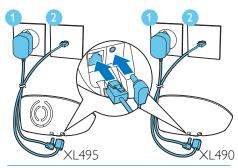
XL490 XL495



Quick start guide

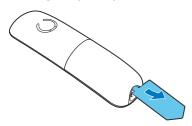


1 Connect





Configure your phone



- 1 When using your phone for the first time, you see a welcome message (country dependent).
- 2 Set the country and language if prompted.
- 3 Set the date and time.
 - If the time is in 12-hour format, press ▲
 ▲

 I v to select [am] or [pm] (country dependent).

Charge your phone



- **(111)** > 70%
- 70% 40%
- **1** 40% 10%
- Flashing: low battery Scrolling: charging in progress

Call

- To make a call, press ♥ or •(1) and dial the phone number.
- To answer a call, press (or) when the phone rings.
- To end a call, press -

Adjust the earpiece volume

Press AS or The to adjust the volume during a call.

Set the direct keys

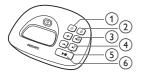
- 1 Enter the number, then press and hold m1, m2 or m3.
- **2** Follow on-screen instructions.
- 3 To make a quick call from the record pre-saved in the direct key, press m1, m2 or m3 in standby mode, then press (or 1).

Add a contact in the phonebook

- 1 Press [Menu].
- 2 Select [Phonebook] > [Add new].
- **3** Follow on-screen instructions.

Telephone answering machine 3 (XL495 only)

Listen to recorded messages



- 1) To turn the answering machine on or off in standby mode, press (1).
- 2) To delete the current message, press 7.
- (3) To adjust the volume, press (4) / (4)).
- ④ To play the next message, press ►I.

- (5) To play the previous message/replay the current message, press <
- ⑥ To start/stop listening, press ►■.



Note

• For more information, see the Telephone answering machine section in the user manual.

Record an announcement

1 Press [Menu].

2 Select [Answ. Machine] > [Announcement].

3 Follow on-screen instructions.



Refer to the user manual that came with your new phone or download the latest version from www.philips.com/support.

This symbol on a product means that the product is covered by European Directive 2012/19/EU.

2012/19/EU.
This product has been manufactured by, and is sold under the responsibility of Gibson Innovations Ltd., and Gibson Innovations Ltd. is the warrantor in relation to this product.

Philips and the Philips Shield Emblem are registered trademarks of Koninklijke Philips N.V. and are used under license from Koninklijke Philips N.V.



QSG_XL490-495 05_EN_V3.0 WK17115

