Register your product and get support at 在以下網站上註冊產品並獲得支持 www.philips.com/welcome

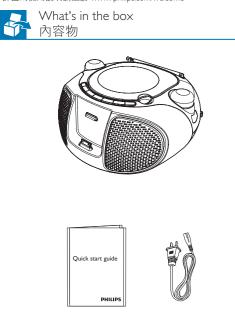


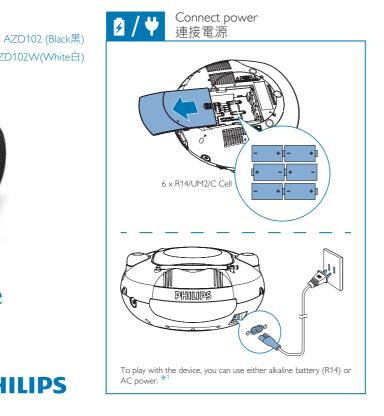
# Quick start guide 快速啟用指南

# **PHILIPS**

0

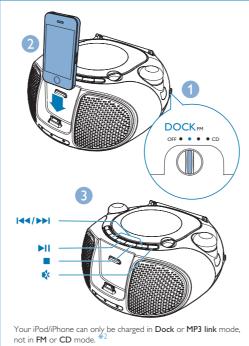
To get the detailed instructions for use, visit www. philips.com/welcome. 詳盡的使用説明請造訪 www.philips.com/welcome。





Play disk 播放光碟 I◀◀/▶▶I: Skip to the previous or next track/跳到上一個/下一個曲目: Search within play/在播放內進行搜尋。 ★ : Play tracks randomly./隨機播放曲目。 ☆ : Play a track or tracks repeatedly./重複播放單一曲目 ▶II: Pause or start play./開始或暫停播放。 ■ : Stop play./停止播放。 홚 : Mute or resume sound/靜音或恢復播放音效。 ⇒⊄ ¢þ ьII DOCK FM 0-+--0  $\circ$ ►II/C→/ズ: LED indicaters (for CD mode only). LED指示燈:僅用於CD模式。

Listen to audio from iPod/iPhone 播放 iPod/iPhone 内容

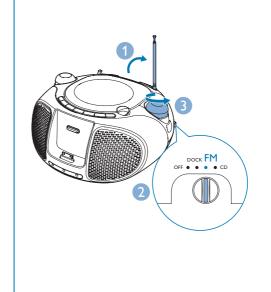


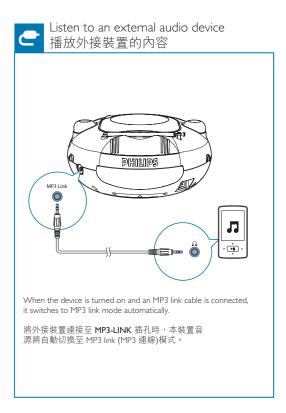
或所有曲目。

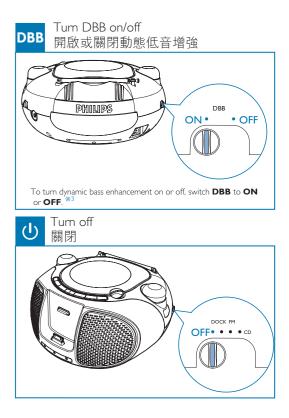
iPod touch(1G,2G,3G,4G) iPhone, iPhone 3G, iPhone 3G\$ iPhone (4,4S) iPod nano 1G 3 3 iPod nano 2G iPod nano 3G iPod nano 4G IPod nano 6G iPod mini iPod classic iPod with color display iPod with video



Listen to FM radio •0 收聽 FM 廣播









www.philips.com/support



Need help? Visit www.philips.com/support. 如需幫助,請造訪 www.philips.com/support。

### Warning and maintenance 警告及產品維護







# Important

Read these instructions.

EN

- Follow all instructions. · Do not block any ventilation openings. Install in accordance with the manufacturer's instructions.
- Do not install near any heat sources such as radiators, heat registers, stoves, or other apparatus (including amplifiers) that produce heat.
- Protect the power cord from being walked on or pinched, particularly at plugs, convenience receptacles, and the point where they exit from the unit.
- Only use attachments/accessories specified by the manufacturer.
- Unplug this unit during lightning storms or when unused for long periods of time.
- Refer all servicing to qualified service personnel. Servicing is required when the unit has been damaged in any way, such as power-supply cord or plug is damaged, liquid has been spilled or objects have fallen into the apparatus, the unit has been exposed to rain or moisture, does not operate normally, or has been dropped.
- Battery usage CAUTION To prevent battery leakage which may result in bodily injury, property damage, or damage to the unit:
- Install all batteries correctly, + and as marked on the unit.
- Do not mix batteries (old and new or carbon and alkaline, etc.).
- · Remove batteries when the unit is not used for a long time.
- Batteries (battery pack or batteries installed) shall not be exposed to excessive heat such as sunshine, fire or the like.
- The unit shall not be exposed to dripping or splashing.
- · Do not place any sources of danger on the unit (e.g. liquid filled objects, lighted candles).
- Where the MAINS plug or an appliance coupler is used as the disconnect device, the disconnect device shall remain readily operable.

### Marning

- · Never remove the casing of this apparatus.
- Never place this apparatus on other electrical equipment. Never look into the laser beam inside this apparatus.
- Notice

Any changes or modifications made to this device that are not expressly approved by Philips Consumer Lifestyle may void the user's authority to operate the equipment.

#### Made for liPod 🗍 iPhone

"Made for iPod" and "Made for iPhone" mean that an electronic accessory has been designed to connect specifically to iPod or iPhone respectively, and has been certified by the developer to meet Apple performance standards. Apple is not responsible for the operation of this device or its compliance with safety and regulatory standards. Please note that the use of this accessory with iPod or iPhone may affect wireless performance. iPod and iPhone are trademarks of Apple Inc., registered in the U.S. and other countries.

### Disposal of your old product and batteries

Your product is designed and manufactured with high quality materials and components, which can be recycled and reused.

Never dispose of your product with other household waste. Please inform yourself about the local rules on the separate collection of electrical and electronic products and batteries. The correct disposal of these products helps prevent potentially negative consequences on the environment and human health.

Your product contains batteries, which cannot be disposed of with normal household waste

Please inform yourself about the local rules on separate collection of batteries. The correct disposal of batteries helps prevent potentially negative consequences on the environment and human health. Please visit www.recycle.philips.com for additional information on a recycling center in your area.

#### Environmental information

All unnecessary packaging has been omitted. We have tried to make the packaging easy to separate into three materials: cardboard (box), paper pulp (buffer) and polyethylene (bags, protective foam sheet.)

Your system consists of materials which can be recycled and reused if disassembled by a specialized company. Please observe the local regulations regarding the disposal of packaging materials, exhausted batteries and old equipment.

#### This apparatus includes these labels:



Class II equipment symbol

This symbol indicates that the apparatus has a double insulation system.

- Note

The type plate is located on the bottom of the apparatus.

# **3** Specifications

#### Amplifier

•		
Rated Output Power	$2 \times 1$ W RMS	
Frequency Response	63 -14000 Hz, -3dB	
Signal to Noise Ratio	>57 dBA	
Total Harmonic Distortion	<1%	
MP3 Link Input	650m V RMS	

#### Disc

Total Harmonic Distortion <1%

#### Tuner

Tuning Range	FM: 87.5 - 108MHz	
Total Harmonic Distortion	<3%	
Signal to Noise Ratio	>50 dBA	

General		
Power supply	AC: 110 V, 60 Hz DC: 9V, 1.5 × 6 R14/UM2	
Operation Power Consumption	15 W	
Standby Power Consumption	< 0.5 W	
Dimensions - Main Unit (W × H × D)	262 × 123 × 266 mm	
Weight - With Packing - Main Unit	1.8 kg 1.1 kg	

## ZH-TW

- \*1 本裝置可使用 AC 電源或電池電力。
- \*2 iPod/iPhone 僅可在 Dock (擴充底座) 或 MP3 link (MP3 連線) 模式下 進行充電,在 FM 或 CD 模式中無法充電。
- \*3 要開啟或關閉動態低音增強,將 DBB 切換至 ON (開啟)或 OFF (關閉)。

- 閱讀這些指示
- 遵循所有指示。
- 請勿阻塞任何通風口。請依照製造商的指示進行安裝。 . 請勿將本產品安裝在接近熱源處,例如暖器裝置、暖氣孔、火爐 或其他會產生高溫的產品 (包括擴大機在內)。
- 妥善保護電源線,避免踩踏或夾壓,尤其是插頭、便利插座,以 及電源線與裝置的連接處。
- 僅使用原廠指定的附件/配件。 如遇雷雨或長時間不使用時,請將裝置的插頭拔除。
- 所有維修服務應委託合格的服務人員處理。本裝置因故損壞時( . 例如電源線或插頭損壞、液體潑濺、物品掉入產品內部、裝置淋 到雨或受潮、無法正常運作或摔落等),皆必須進行維修。
- 電池使用注意事項 為防止電池滲漏導致人身傷害、財物受損或 產品損壞
  - 請依照裝置上標示的 + 與 極正確安裝所有電池。
- 請勿混用電池(新舊混用或碳鹼性電池混用等)。
- 若裝置長時間不使用時,請將電池取出。
- 電池 (安裝的電池套組或電池) 請勿暴露在過度的熱源下,例如日 照或火焰等。
- 切勿將本裝置置於滴水或濺水環境中。
- 請勿在裝置上放置危險物品 (如盛裝液體的容器、點燃的蠟燭等)
- 當電源插頭或電器連接器作為中斷連接裝置時,中斷連接裝置應 保持隨時可操作。

### 警告 答告

- 請勿打開產品外殼。
- 請勿將本產品放置在其他電器上。 • 請勿直視本產品內的雷射光。

# 2 注意

未經 Philips Consumer Lifestyle 明示核可即變更或修改本裝置,可能導 致使用者操作本設備的授權失效。

#### Made for **□**iPod **□**iPhone

「iPod 專用」和「iPhone 專用」意指該電子配件產品專為連接 iPod 或 iPhone 而設計,通過開發者認證,並符合 Apple 效能標準。 對該裝置 操作或相容性方面的安全與法規標準, Apple 概不負責。 請注意,本 配件與 iPod 或 iPhone 搭配使用可能會影響無線效能。 iPod 和 iPhone 是 Apple Inc. 在美國 及其他國家的註冊商標。

### 處理廢棄產品及電池

您的產品是使用高品質材質和元件所設計製造,可回收和重複使用。 請勿將您的產品與其他家用廢棄物共同丢棄。 請瞭解當地電氣、電子 產品與電池分類收集的相關法規。 正確處理這些產品有助於避免對環 境和人體健康造成潛在的負面影響。 產品內含的電池不得與一般家用廢棄物一併丢棄。 請了解當地有關電池的垃圾分類相關法規。 正確處理廢棄電池有助於 避免對環境和人類健康帶來負面影響。 請瀏覽 www.recycle.philips.com 取得當地資源回收中心的相關其他資 訊。

#### 環境保護資訊

所有非必要之包裝材料均已省略。我們嘗試讓包裝可以輕易拆解成三 種材質:厚紙板 (外盒)、紙漿 (防震) 以及聚乙烯 (包裝袋、保護性泡 棉膠紙)。

產品本身含有可回收並重複使用的材質,但是需由專業公司拆解。 請 根據地方法規丢棄包裝材料、廢電池和舊器材。

本產品含有以下標籤:



Class II 設備符號



此符號表示產品具有雙絕緣系統。

|--|

• 機型牌位於產品底部。

# 3 規格

擴大機	
額定輸出功率	2 × 1W RMS
頻率響應	63 -14000 Hz ' -3 dB
	>57 dBA
總諧波失真	<1 %
	650 mV RMS

光碟	
總諧波失真	<1 %
頻率響應	63 -14000 Hz · -3 dB
訊噪比	>57 dBA

調諧器		
調諧範圍	FM : 87.5 - 108MHz	
總諧波失真	<3%	
訊噪比	>50 dBA	

一般	
電源供應	
- AC 電源	110 V,60 Hz
- 電池	9V, 1.5 × 6 R14/UM2
操作耗電量	15 W
待機耗電量	< 0.5 W
尺寸	
- 主裝置 (寛 x 高 x 深)	262 × 123 × 266 公釐
重量	
- 含包裝	1.8 公斤
- 主裝置	1.1 公斤



