PHILIPS

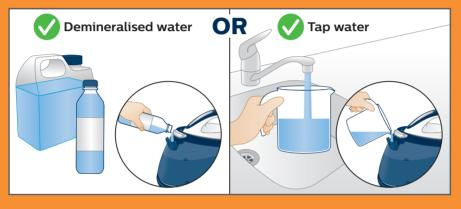
Important information

۲

PerfectCare Aqua Pro

To enjoy the most out of your new steam generator, please read carefully. For further information on usage and troubleshooting, please read the user manual.

1. Usage of right water type



OR

Recommended to use: Demineralised water if you live in hard water area

Tap water

DO NOT USE:

Perfumed water, vinegar, descaling agents, ironing aids etc.

eeo and

2. Steam control

۲

Steam will enhance your ironing performance. Control the steam while ironing by using the steam trigger.



Press and hold the steam trigger for steam during ironing.

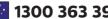


Philips is here to help. Contact us directly.



015245443






0800 658 224

www.philips.com/support



۲

3. Light reminder for descaling



Perform descaling once the **EASY DE-CALC** light starts to flash.

4. Performing Descaling

A To avoid the risk of burns, unplug the appliance and let it cool down for at least two hours before you perform the descaling procedure.

۲

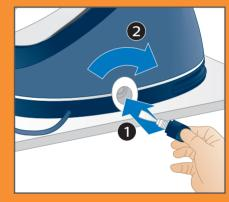


۲

Place the steam generator at the edge of a table or sink and hold a cup under the EASY DE-CALC knob.



Remove the EASY DE-CALC knob and let the water with scale particles flow into the cup.



When no more water comes out, reinsert the EASY DE-CALC knob and turn it clockwise to tighten it.



۲

4239.001.0170.2

۲